

2019 School Progress Report

Simpson Academy HS for Young Women

1321 S Paulina St Chicago, IL 60608

(773)534-7812 • https://simpsonacademy.cps.edu • @ChiPubSchools

Level 1+ Level 1 Level 2+ Level 2 Level 3 Not Enough Data

School Quality Rating

This school received a Level 1 rating based on the CPS School Quality Rating Policy (SQRP). More information about what this rating means and how it is calculated is available at cps.edu/sqrp.

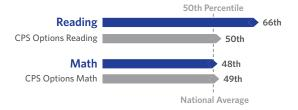
Accountability Status: Good Standing

This school is in Good Standing, based on this and last year's SQRP ratings. This means that the Local School Council (LSC) will oversee this school's funding allocations and Continuous Improvement Work Plan (CIWP). More information is available at cps.edu/LSC

Student Growth



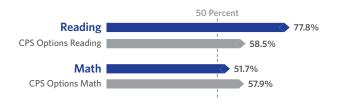
Student Growth measures the change in STAR test scores between two points in time: either fall to spring, winter to spring, or fall to winter depending on available test scores. The growth at this school is above average, which means the students at this school generally showed higher growth than students nationally with the same pretest scores.



Students Making Growth Targets



Students Making Growth Targets is the percent of students who reached the 40th percentile growth on STAR. This school has a high number students reaching this level of growth.



School Culture & Climate



This school is "Well-Organized for Improvement" which means that the school has a very strong culture and climate, suggesting the school is set up for success. Results are based on student and teacher responses to the My Voice, My School 5Essentials survey. For more information on this survey and additional measures of school culture and climate, visit https://www.5-essentials.org/cps/5e/2019/.



Teacher Participation Rate: 99.9%

Student Participation Rate:

74.3%

Creative Schools



Certification not yet available; data from this school is still under review.

This school has strong commitment and robust systems to

support social and emotional learning (SEL). Documents, observations, and interviews demonstrate that SEL is a core

part of students' experience and the learning environment

Early College and Career Programs Early College and Career Programs allow students to earn college credit or

Early College and Career Programs allow students to earn college credit or career credentials while still in high school.











This school has no Early College and Career Programs at this time.

World Languages

Supportive Schools

Languages offered at this school: Spanish

meets CPS School Climate Standards.



This school did not have students who earned the State Seal of Biliteracy in SY 18-19.

Healthy Schools



Students learn better at healthy schools! This school is working towards achieving Healthy CPS. Schools must earn 90% of all criteria to become Healthy CPS. Learn more by visiting www.cps.edu/healthycps.

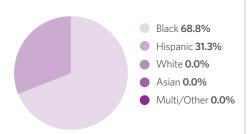
School Stats

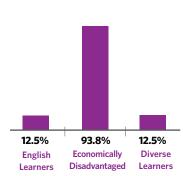
School Type: District - Options

Enrollment: 32 **Grades Served:** 6-12

ADA Accessibility Level: First Floor Usable

Demographics





Neighborhood Map



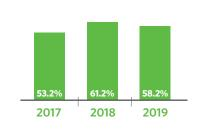
This map shows the location of this Options school. An interactive version of this map, the School Locator, is available at cps.edu/schools.

LEVEL 2
LEVEL 3
NOT ENOUGH DATA

LEVEL 1

LEVEL 2+

Attendance



Growth in Attendance

The percent of students with at least 90% attendance or have improved by at least 3 percentage points



55.0%

2018

2019

Suspension Practices

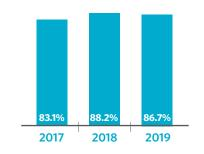
The percent of students who received one or more out-of-school suspensions





Stabilization Rate

The percent of students who remain enrolled, completed the program, graduated or transferred



Students Passing All of Their Classes



91.5%

2018

2019

One-Year Graduation Rate



100.0%

2018

2019

Parent Survey

School Community

VERY STRONG

Parent-Teacher Partnership

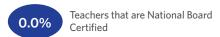
VERY STRONG

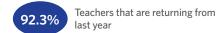
Quality of Facilities

VERY STRONG

Response Rate: 46%

Teachers





93.9% Teacher attendance

