

2019 School Progress Report

DeVry University Advantage Academy HS

1326 W 14th PI Chicago, IL 60608-2106 (773)697-2216 • https://devry.cps.edu • @ChiPubSchools

Level 1+

Level 2+

Level 2 Level 3

Not Enough Data

School Quality Rating

This school received a Level 1+ rating based on the CPS School Quality Rating Policy (SQRP). More information about what this rating means and how it is calculated is available at cps.edu/sqrp.

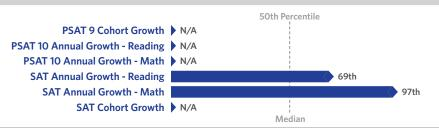
Accountability Status: Good Standing

This school is in Good Standing, based on this and last year's SQRP ratings. This means that the Local School Council (LSC) will oversee this school's funding allocations and Continuous Improvement Work Plan (CIWP). More information is available at cps.edu/LSC

Student Growth



Student Growth at this school was above average, which means that students' actual 2019 PSAT and SAT composite scores were higher than their expected PSAT and SAT composite scores.



Student Attainment



Student Attainment at this school was above expectations, which means most students met college readiness benchmarks on their grade-appropriate PSAT or SAT assessment in Spring 2019.

Met Benchmark on PSAT9 ▶ N/A



School Culture & Climate



This school is "Well-Organized for Improvement" which means that the school has a very strong culture and climate, suggesting the school is set up for success. Results are based on student and teacher responses to the My Voice, My School 5Essentials survey. For more information on this survey and additional measures of school culture and climate, visit https://www.5-essentials.org/cps/5e/2019/.



Teacher Participation Rate: 99.9%

Student Participation Rate:

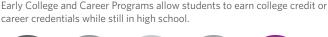
99.9%

Creative Schools



Certification not yet available; data from this school is still under review

Early College and Career Programs Early College and Career Programs allow students to earn college credit or













Supportive Schools



This school has strong commitment and robust systems to support social and emotional learning (SEL). Documents, observations, and interviews demonstrate that SEL is a core part of students' experience and the learning environment meets CPS School Climate Standards.

World Languages



Languages offered at this school: Spanish

This school had students who earned the State Seal of Biliteracy in SY 18-19.

Healthy Schools



Students learn better at healthy schools! This school is working towards achieving Healthy CPS. Schools must earn 90% of all criteria to become Healthy CPS. Learn more by visiting www.cps.edu/healthycps.

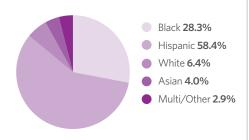
School Stats

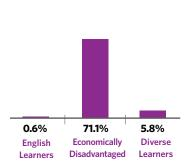
School Type: District - Traditional

Enrollment: 173 **Grades Served:** 11-12

ADA Accessibility Level: Unknown

Demographics





Neighborhood Map



This map shows nearby schools and their SQRP ratings based on their performance in the 2018-19 school year. An interactive version of this map, the School Locator, is available at cps.edu/schools.

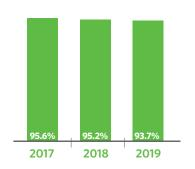
LEVEL 2+

NOT ENOUGH DATA

LEVEL 1

LEVEL 3

Attendance



Freshmen On Track

The percent of freshmen who earned five or more credits without failing more than one semester core class





2018 2019

School Connectedness

Students' reported sense of membership in the school community on the 5Essentials survey





2018

2019

Suspension Practices

The percent of students who received one or more out-of-school suspensions





Graduation Rate



College Enrollment of Graduates



81.1% 2019

2018

Early College and Career Credential Attainment



00.0%

2018

2019

One-Year Dropout Rate



0.6%

2018

2019

Parent Survey

School Community

STRONG

Parent-Teacher Partnership

STRONG

Quality of Facilities

VERY STRONG

Response Rate: 37%

Teachers

11.1% Teachers that are National Board Certified

Teachers that are returning from last year

94.9% Teacher attendance

