

2019 School Progress Report

Wendell Phillips Academy High School

244 E Pershing Rd Chicago, IL 60653 (773)535-1603 • http://phillips.cps.edu • @ChiPubSchools



School Quality Rating

This school received a Level 2 rating based on the CPS School Quality Rating Policy (SQRP). More information about what this rating means and how it is calculated is available at cps.edu/sqrp.

Accountability Status: Intensive Support

This school is in Intensive Support, based on this and last year's SQRP ratings. This means that the district will continue to oversee this school's funding allocations and Continuous Improvement Work Plan (CIWP). More information is available at cps.edu/LSC

26th

33rd

50th Percentile

Student Growth

Student Attainment




FAR BELOW

EXPECTATIONS

Student Growth at this school was below average, which means that students' actual 2019 PSAT and SAT composite scores were lower than their expected PSAT and SAT composite scores.

Student Attainment at this school was far below

expectations, which means few students met college



PSAT 9 Cohort Growth

PSAT 10 Annual Growth - Reading

School Culture & Climate

SAT assessment in Spring 2019.



This school is "Organized for Improvement" which means that the school has a strong culture and climate with only a few areas for improvement. Results are based on student and teacher responses to the My Voice, My School 5Essentials survey. For more information on this survey and additional measures of school culture and climate visit https://www.5essentials.org/cps/5e/2019/.



Creative Schools



Certification not yet available; data from this school is still under review

Supportive Schools



This school has not submitted an action plan to support school climate and social & emotional learning (SEL).

World Languages

Languages offered at this school: Spanish, World Language



This school did not have students who earned the State Seal of Biliteracy in SY 18-19.

Early College and Career Programs

Early College and Career Programs allow students to earn college credit or career credentials while still in high school.



Healthy Schools



Students learn better at healthy schools! This school is working towards achieving Healthy CPS. Schools must earn 90% of all criteria to become Healthy CPS. Learn more by visiting www.cps.edu/ healthycps.

2019 School Progress Report


School Stats

School Type: District - Traditional

Enrollment: 770

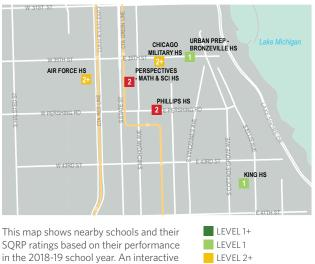
ADA Accessibility Level: Usable

Demographics



Grades Served: 9-12

Neighborhood Map



in the 2018-19 school year. An interactive version of this map, the School Locator, is available at cps.edu/schools.



Attendance







School Connectedness Students' reported sense of membership in the

school community on the 5Essentials survey



Suspension Practices

The percent of students who received one or more out-of-school suspensions





Graduation Rate

College Enrollment of Graduates

> 69.6% 66.7% 2018 2019

Early College and Career Credential Attainment

40.5%	39.8%
2018	2019

One-Year Dropout Rate



Parent Survey

