## 2019 School Progress Report

## **EPIC Academy Charter High School**

8255 S Houston Ave Chicago, IL 60617 (773)535-7930 • http://www.epicacademy.org • @ChiPubSchools

# Level 1+ Level 2+ Level 2 Level 3 Not Enough Data

## **School Quality Rating**

This school received a Level 2+ rating based on the CPS School Quality Rating Policy (SQRP). More information about what this rating means and how it is calculated is available at cps.edu/sqrp.

## **Accountability Status: Not Applicable**

This school does not receive an official accountability status because its performance measures are determined by its contract with the Chicago Board of Education.

## **Student Growth**




Student Growth at this school was below average, which means that students' actual 2019 PSAT and SAT composite scores were lower than their expected PSAT and SAT composite scores.



## **Student Attainment**



Student Attainment at this school was below expectations, which means some students met college readiness benchmarks on their grade-appropriate PSAT or SAT assessment in Spring 2019.



## School Culture & Climate



This school is "Organized for Improvement" which means that the school has a strong culture and climate with only a few areas for improvement. Results are based on student and teacher responses to the My Voice, My School 5Essentials survey. For more information on this survey and additional measures of school culture and climate visit https://www.5-essentials.org/cps/5e/2019/.



Teacher Participation Rate:

83.3%

**Student Participation Rate:** 

82.5%

## **Creative Schools**



Certification not yet available; data from this school is still under review

## **Supportive Schools**



This school has not submitted an action plan to support school climate and social & emotional learning (SEL).

## **World Languages**



**Languages offered at this school:** This school is not offering World Language courses as of SY 18-19.

This school had students who earned the State Seal of Biliteracy in SY 18-19.

## **Early College and Career Programs**

Early College and Career Programs allow students to earn college credit or career credentials while still in high school.











## **Healthy Schools**



Students learn better at healthy schools! This charter school opted not to participate in the Healthy CPS Initiative and does not receive a rating from the District. Charter schools are still required to follow non-instructional health related policies.

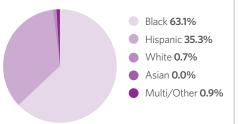
## **School Stats**

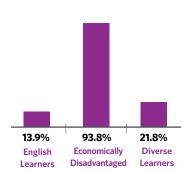
**School Type:** Charter - Traditional

**Grades Served:** 9-12 **Enrollment:** 547

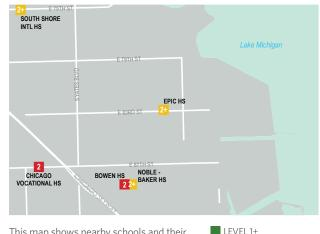
ADA Accessibility Level: Usable

## **Demographics**





## **Neighborhood Map**



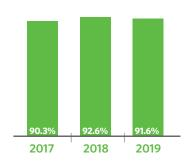
This map shows nearby schools and their SQRP ratings based on their performance in the 2018-19 school year. An interactive version of this map, the School Locator, is available at cps.edu/schools.

LEVEL 2 LEVEL 3 NOT ENOUGH DATA

LEVEL 1

LEVEL 2+

#### **Attendance**



## Freshmen On Track

The percent of freshmen who earned five or more credits without failing more than one semester core class

2018

2019

#### **School Connectedness**

Students' reported sense of membership in the school community on the 5Essentials survey



WEAK

2018

2019

### **Suspension Practices**

The percent of students who received one or more out-of-school suspensions



2019

### **Graduation Rate**



### **College Enrollment of Graduates**

2018

2019

## **Early College and Career Credential Attainment**

31.3%

2018

2019

### **One-Year Dropout Rate**

1.5%

1.6%

2018

2019

## **Parent Survey**

#### **School Community**

NOT ENOUGH DATA

#### **Parent-Teacher Partnership**

**NOT ENOUGH DATA** 

#### **Quality of Facilities**

NOT ENOUGH DATA

Response Rate: < 25%

#### **Teachers**

N/A

Teachers that are National Board Certified

N/A

Teachers that are returning from last year

N/A

Teacher attendance



