

## 2018 School Progress Report

## Frederick A Douglass Academy High School

543 N Waller Ave Chicago, IL 60644

(773)534-6176 • http://www.douglassacademy.org • @ChiPubSchools



## **School Quality Rating**

This school received a Level 2 rating based on the CPS School Quality Rating Policy (SQRP). More information about what this rating means and how it is calculated is available at cps.edu/sqrp.

### **Accountability Status: Intensive Support**

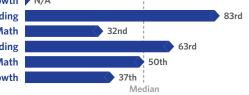
This school is in Intensive Support, based on this and last year's SQRP ratings. This means that the district will continue to oversee this school's funding allocations and Continuous Improvement Work Plan (CIWP). More information is available at cps.edu/LSC

## **Student Growth**



Student Growth at this school was average, which means that students' actual 2018 PSAT and SAT composite scores were close to their expected PSAT and SAT composite scores.





**Early College and Career Programs** 

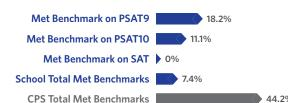
Early College and Career Programs allow students to earn college credit or

50th Percentile

## **Student Attainment**



Student Attainment at this school was far below expectations, which means few students met college readiness benchmarks on their grade-appropriate PSAT or SAT assessment in Spring 2018.



## School Culture & Climate



This school is "Well-Organized for Improvement" which means that the school has a very strong culture and climate, suggesting the school is set up for success. Results are based on student and teacher responses to the My Voice, My School 5Essentials survey. For more information on this survey and additional measures of school culture and climate, visit https://www.5-essentials.org/cps/5e/2018/.



Teacher Participation Rate: 99.9%

Student Participation Rate: 98.9%

## **Creative Schools**



This school is Developing in the arts. It occasionally meets the goals and priorities of the CPS Arts Education Plan including Staffing & Instruction, Partnerships, Community & Culture and Budget & Planning. To learn more, visit http://www.cpsarts.org/creative-schools-categories/.

## •

career credentials while still in high school.

# Healthy Schools

HEALTHY CPS STATUS: NOT ACHIEVED

Students learn better at healthy schools! This school is working towards achieving Healthy CPS. Schools must earn four badges to become Healthy CPS. Learn more by visiting www.cps.edu/healthycps.

## **Supportive Schools**



This school has not submitted an action plan to support school climate and social & emotional learning (SEL).

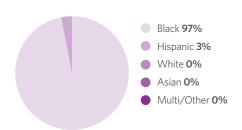
## **School Stats**

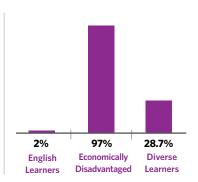
**School Type:** District - Traditional

**Grades Served: 9-12 Enrollment: 101** 

ADA Accessibility Level: Inaccessible

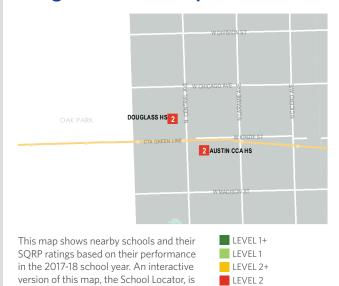
## **Demographics**



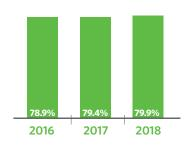


## **Neighborhood Map**

available at cps.edu/schools.



#### **Attendance**



#### Freshmen On Track

The percent of freshmen who earned five or more credits without failing more than one semester core class

2017

#### **School Connectedness**

Students' reported sense of membership in the school community on the 5Essentials survey



STRONG

2017

2018

#### **Suspension Practices**

The percent of students who received one or more out-of-school suspensions



2018

#### **Graduation Rate**



## **College Enrollment of Graduates**

2017

2018

## **Early College and Career Credential Attainment**

62.5%

2018

2017

#### **One-Year Dropout Rate**

10% 2018

## **Parent Survey**

LEVEL 3

NOT ENOUGH DATA

**School Community** 

NOT ENOUGH DATA

**Parent-Teacher Partnership** 

NOT ENOUGH DATA

**Quality of Facilities** 

NOT ENOUGH DATA

Response Rate: < 30%

#### **Teachers**

0%

Teachers that are National Board Certified

80%

Teachers that are returning from last year

94%

Teacher attendance





2017