

2018 School Progress Report

Southside Occupational Academy High School

7342 S Hoyne Ave Chicago, IL 60636 (773)535-9100 • http://www.southsideacademycps.org/ • @ChiPubSchools



Level 2 Level 3 Not Enough Data

School Quality Rating

This school does not have enough data for a rating according to the CPS School Quality Rating Policy (SQRP) at this time. To learn more, visit cps.edu/sqrp.

Accountability Status: Good Standing

This school is in Good Standing, based on this and last year's SQRP ratings. This means that the Local School Council (LSC) will oversee this school's funding allocations and Continuous Improvement Work Plan (CIWP). More information is available at cps.edu/LSC

Student Growth



CPS does not have enough information about students' SAT test scores to determine growth for this school.

PSAT 9 Cohort Growth N/A

PSAT 10 Annual Growth - Reading N/A

PSAT 10 Annual Growth - Math N/A

SAT Annual Growth - Reading N/A SAT Annual Growth - Math N/A

SAT Cohort Growth N/A



Student Attainment



CPS does not have enough information about students' SAT test scores to determine attainment for this school.

Met Benchmark on PSAT9 ▶ N/A

Met Benchmark on PSAT10 ▶ N/A

Met Benchmark on SAT ▶ N/A

School Total Met Benchmarks N/A

CPS Total Met Benchmarks

School Culture & Climate



This school is "Well-Organized for Improvement" which means that the school has a very strong culture and climate, suggesting the school is set up for success. Results are based on student and teacher responses to the My Voice, My School 5Essentials survey. For more information on this survey and additional measures of school culture and climate, visit https://www.5-essentials.org/cps/5e/2018/.



Teacher Participation Rate: 72.9%

Student Participation Rate:

0%

Creative Schools



This school is Excelling in the arts. It meets the goals and priorities outlined in the CPS Arts Education Plan, including Staffing & Instruction, Partnerships, Community & Culture, and Budget & Planning. To learn more, visit http:// www.cpsarts.org/creative-schools-categories/.

Early College and Career Programs

Early College and Career Programs allow students to earn college credit or career credentials while still in high school.











Supportive Schools



This school has strong commitment and robust systems to support social and emotional learning (SEL). Documents, observations, and interviews demonstrate that SEL is a core part of students' experience and the learning environment meets CPS School Climate Standards.

Healthy Schools



Students learn better at healthy schools! This school is working towards achieving Healthy CPS. Schools must earn four badges to become Healthy CPS. Learn more by visiting www.cps.edu/healthycps.

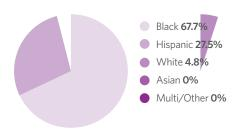
School Stats

School Type: District - Specialty

Enrollment: 269 **Grades Served:** 11-12

ADA Accessibility Level: Usable

Demographics





Neighborhood Map



This map shows nearby schools and their SQRP ratings based on their performance in the 2017-18 school year. An interactive version of this map, the School Locator, is available at cps.edu/schools.

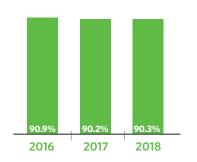
LEVEL 2+

LEVEL 2

NOT ENOUGH DATA

LEVEL 3

Attendance



Freshmen On Track

The percent of freshmen who earned five or more credits without failing more than one semester core class





2017

2018

School Connectedness

Students' reported sense of membership in the school community on the 5Essentials survey





2017

2018

Suspension Practices

The percent of students who received one or more out-of-school suspensions



2018

Graduation Rate



College Enrollment of Graduates



0%

Early College and Career Credential Attainment



3.8%

2017

2018

One-Year Dropout Rate



13.2%

2017

2018

Parent Survey

School Community

VERY STRONG

Parent-Teacher Partnership

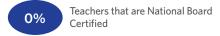
VERY STRONG

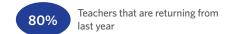
Quality of Facilities

VERY STRONG

Response Rate: 33%

Teachers





94.8% Teacher attendance

