

# 2018 School Progress Report

# **Noble - The Noble Academy**

1443 N Ogden Ave Chicago, IL 60610-1007

(312)574-1527 • http://thenobleacademy.noblenetwork.org • @ChiPubSchools

#### Level 1+ Level 1 Level 2+

Not Enough Data

### **School Quality Rating**

This school received a Level 1+ rating based on the CPS School Quality Rating Policy (SQRP). More information about what this rating means and how it is calculated is available at cps.edu/sqrp.

### **Accountability Status: Not Applicable**

This school does not receive an official accountability status because its performance measures are determined by its contract with the Chicago Board of Education.

### **Student Growth**

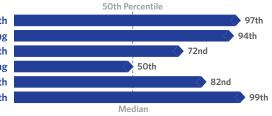


Level 2

Level 3

Student Growth at this school was above average, which means that students' actual 2018 PSAT and SAT composite scores were higher than their expected PSAT and SAT composite scores.

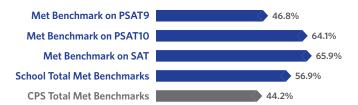




### **Student Attainment**



Student Attainment at this school met expectations, which means around half of students met college readiness benchmarks on their grade-appropriate PSAT or SAT assessment in Spring 2018.



### **School Culture & Climate**



This school is "Well-Organized for Improvement" which means that the school has a very strong culture and climate, suggesting the school is set up for success. Results are based on student and teacher responses to the My Voice, My School 5Essentials survey. For more information on this survey and additional measures of school culture and climate, visit https://www.5-essentials.org/cps/5e/2018/.



Teacher Participation Rate: 99.9%

Student Participation Rate: 57.4%

# **Creative Schools**



This school is Strong in the arts. It nearly meets the goals and priorities outlined in the CPS Arts Education Plan, including Staffing & Instruction, Partnerships, Community & Culture, and Budget & Planning. To learn more, visit http://www.cpsarts.org/creative-schools-categories/.

# **Supportive Schools**



This school has not submitted an action plan to support school climate and social & emotional learning (SEL).

# **Early College and Career Programs**

Early College and Career Programs allow students to earn college credit or career credentials while still in high school.











# **Healthy Schools**



This school is not a participant of the Healthy CPS program. Learn more by visiting www. cps.edu/healthycps.

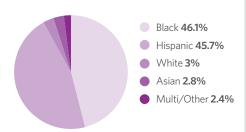
### **School Stats**

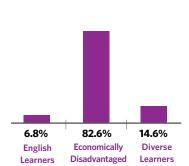
**School Type:** Charter - Traditional

**Enrollment:** 499 **Grades Served:** 9-12

ADA Accessibility Level: Unknown

# **Demographics**





# **Neighborhood Map**



This map shows nearby schools and their SQRP ratings based on their performance in the 2017-18 school year. An interactive version of this map, the School Locator, is available at cps.edu/schools.

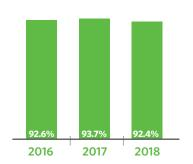
LEVEL 1
LEVEL 2+

LEVEL 2

LEVEL 3

NOT ENOUGH DATA

#### **Attendance**



### **Freshmen On Track**

The percent of freshmen who earned five or more credits without failing more than one semester core class

91.6%

84.7%

2017

2018

#### **School Connectedness**

Students' reported sense of membership in the school community on the 5Essentials survey





2017

2018

### **Suspension Practices**

The percent of students who received one or more out-of-school suspensions



N/A 2018

#### **Graduation Rate**



#### College Enrollment of Graduates



N/A 2018

2017

Early College and Career Credential Attainment



16.9%

2017

#### **One-Year Dropout Rate**



1.3%

2017

2018

## **Parent Survey**

#### **School Community**

NOT ENOUGH DATA

#### **Parent-Teacher Partnership**

NOT ENOUGH DATA

#### **Quality of Facilities**

NOT ENOUGH DATA

Response Rate: < 30%

#### **Teachers**

N/A Teachers that are National Board Certified

N/A Teachers that are returning from last year

N/A Teacher attendance

