

2018 School Progress Report

Intrinsic Charter School

4540 W Belmont Ave Chicago, IL 60641 (708)887-2735 • http://intrinsicschools.org • @ChiPubSchools

| Level 1+ |
|-----------------|
| Level 1 |
| Level 2+ |
| Level 2 |
| Level 3 |
| Not Enough Data |
| |

School Quality Rating

This school received a Level 1+ rating based on the CPS School Quality Rating Policy (SQRP). More information about what this rating means and how it is calculated is available at cps.edu/sqrp.

Accountability Status: Not Applicable

This school does not receive an official accountability status because its performance measures are determined by its contract with the Chicago Board of Education.

50th Percentile

93rd

80th

Student Growth



Student Growth at this school was above average, which means that students' actual 2018 PSAT and SAT composite scores were higher than their expected PSAT and SAT composite scores.



PSAT 9 Cohort Growth

Student Attainment



Student Attainment at this school met expectations, which means around half of students met college readiness benchmarks on their grade-appropriate PSAT or SAT assessment in Spring 2018.



12th

School Culture & Climate



This school is "Well-Organized for Improvement" which means that the school has a very strong culture and climate, suggesting the school is set up for success. Results are based on student and teacher responses to the My Voice, My School 5Essentials survey. For more information on this survey and additional measures of school culture and climate, visit https://www.5-essentials.org/cps/5e/2018/.



Creative Schools



This school is Strong in the arts. It nearly meets the goals and priorities outlined in the CPS Arts Education Plan, including Staffing & Instruction, Partnerships, Community & Culture, and Budget & Planning. To learn more, visit http://www.cpsarts.org/creative-schools-categories/.

Supportive Schools



This school has not submitted an action plan to support school climate and social & emotional learning (SEL).

Early College and Career Programs

Early College and Career Programs allow students to earn college credit or career credentials while still in high school.



Healthy Schools



Students learn better at healthy schools! This school is working towards achieving Healthy CPS. Schools must earn four badges to become Healthy CPS. Learn more by visiting www.cps.edu/healthycps.

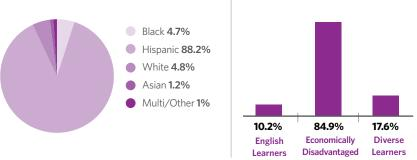
School Stats

School Type: Charter - Traditional

Enrollment: 1012

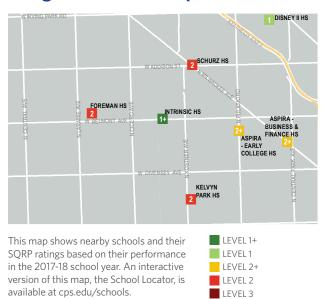
ADA Accessibility Level: Unknown

Demographics

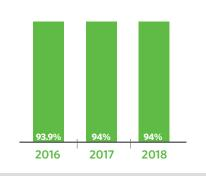



Grades Served: 7-12

Neighborhood Map



Attendance







Suspension Practices

The percent of students who received one or more out-of-school suspensions



N/A 77.9% 79.8% 82.9% Class of Class of Class of 2016 2019

Graduation Rate

 N/A
 77.9%
 79.8%
 82.9%

 Class of 2016
 Class of 2017
 Class of 2018

 ▲ 4-year
 5-year

College Enrollment of Graduates

2017 2018

Early College and Career Credential Attainment

| 45.2% | 52.3% |
|-------|-------|
| 2017 | 2018 |
| | |

One-Year Dropout Rate



Parent Survey School Community

NOT ENOUGH DATA

NOT ENOUGH DATA Parent-Teacher Partnership

NOT ENOUGH DATA

Quality of Facilities

NOT ENOUGH DATA

Response Rate: < 30%

