

EPIC Academy Charter High School

8255 S Houston Ave Chicago, IL 60617 (773)535-7930 • http://www.epicacademy.org • @ChiPubSchools

Level 1+
Level 1
Level 2+
Level 2
Level 3
Not Enough Data

School Quality Rating

This school received a Level 1+ rating based on the CPS School Quality Rating Policy (SQRP). More information about what this rating means and how it is calculated is available at cps.edu/sqrp.

Accountability Status: Not Applicable

This school does not receive an official accountability status because its performance measures are determined by its contract with the Chicago Board of Education.

50th Percentile

72nd

80th

Student Growth



Student Growth at this school was above average, which means that students' actual 2018 PSAT and SAT composite scores were higher than their expected PSAT and SAT composite scores.

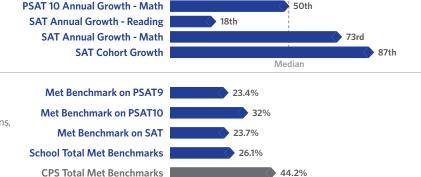


PSAT 9 Cohort Growth

Student Attainment



Student Attainment at this school was below expectations, which means some students met college readiness benchmarks on their grade-appropriate PSAT or SAT assessment in Spring 2018.



School Culture & Climate



This school is "Well-Organized for Improvement" which means that the school has a very strong culture and climate, suggesting the school is set up for success. Results are based on student and teacher responses to the My Voice, My School 5Essentials survey. For more information on this survey and additional measures of school culture and climate, visit https://www.5-essentials.org/cps/5e/2018/.



Creative Schools



This school is Emerging in the arts. It rarely meets the goals and priorities outlined in the CPS Arts Education Plan including Staffing & Instruction, Partnerships, Community & Culture, and Budget & Planning. To learn more, visit http://www.cpsarts.org/creative-schools-categories/.

Supportive Schools



This school has not submitted an action plan to support school climate and social & emotional learning (SEL).

Early College and Career Programs

Early College and Career Programs allow students to earn college credit or career credentials while still in high school.



Healthy Schools



Students learn better at healthy schools! This school is working towards achieving Healthy CPS. Schools must earn four badges to become Healthy CPS. Learn more by visiting www.cps.edu/healthycps.

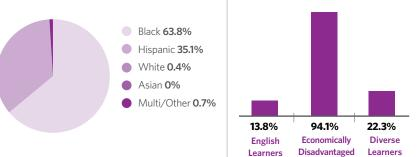
School Stats

School Type: Charter - Traditional

Enrollment: 538

ADA Accessibility Level: Usable

Demographics



Grades Served: 9-12

Neighborhood Map



Parent Survey

School Community NOT ENOUGH DATA

Parent-Teacher Partnership NOT ENOUGH DATA

> **Quality of Facilities** NOT ENOUGH DATA

Response Rate: < 30%

SQRP ratings based on their performance in the 2017-18 school year. An interactive version of this map, the School Locator, is available at cps.edu/schools.



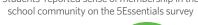
Attendance



Freshmen On Track The percent of freshmen who earned five or more credits without failing more than one semester core class 91% $\mathbf{80.1}$

2017

School Connectedness Students' reported sense of membership in the



2018



Suspension Practices





Class of Class of Class of 2016 2017 2018

Graduation Rate

4-year 5-year **College Enrollment of** Graduates



Early College and Career Credential Attainment

34.2%	44.9%
2017	2018
One-Vear D	warraut Data

One-Year Dropout Rate



Teachers Teachers that are National Board N/A Certified Teachers that are returning from N/A last year N/A Teacher attendance

You can find more detailed information about school progress and the measures used in this report at cps.edu/findaschool.