

# 2018 School Progress Report

#### **CICS - Northtown**

3900 W Peterson Ave Chicago, IL 60659 (773)478-3655 • https://cicsnorthtown.org • @ChiPubSchools

Level 1+
Level 1
Level 2+
Level 2
Level 3
Not Enough Data

#### **School Quality Rating**

This school received a Level 1+ rating based on the CPS School Quality Rating Policy (SQRP). More information about what this rating means and how it is calculated is available at cps.edu/sqrp.

#### Accountability Status: Not Applicable

This school does not receive an official accountability status because its performance measures are determined by its contract with the Chicago Board of Education.

29th

32nd

50th Percentile

79th

67th

#### **Student Growth**



Student Growth at this school was average, which means that students' actual 2018 PSAT and SAT composite scores were close to their expected PSAT and SAT composite scores.




PSAT 9 Cohort Growth

## **Student Attainment**

MET
EXPECTATIONS

Student Attainment at this school met expectations, which means around half of students met college readiness benchmarks on their grade-appropriate PSAT or SAT assessment in Spring 2018.



#### School Culture & Climate



This school is "Well-Organized for Improvement" which means that the school has a very strong culture and climate, suggesting the school is set up for success. Results are based on student and teacher responses to the My Voice, My School 5Essentials survey. For more information on this survey and additional measures of school culture and climate, visit https://www.5-essentials.org/cps/5e/2018/.



#### **Creative Schools**



This school is Strong in the arts. It nearly meets the goals and priorities outlined in the CPS Arts Education Plan, including Staffing & Instruction, Partnerships, Community & Culture, and Budget & Planning. To learn more, visit http://www.cpsarts.org/creative-schools-categories/.

## **Supportive Schools**



This school has not submitted an action plan to support school climate and social & emotional learning (SEL).

#### **Early College and Career Programs**

Early College and Career Programs allow students to earn college credit or career credentials while still in high school.



# **Healthy Schools**



Students learn better at healthy schools! This school is working towards achieving Healthy CPS. Schools must earn four badges to become Healthy CPS. Learn more by visiting www.cps.edu/healthycps.

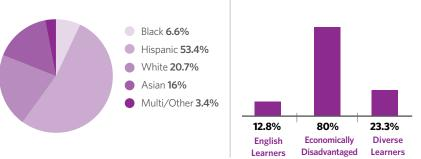
#### **School Stats**

School Type: Charter - Traditional

Enrollment: 909

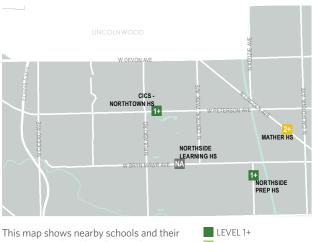
ADA Accessibility Level: Unknown

# Demographics



Grades Served: 9-12

#### **Neighborhood Map**



**Parent Survey** 

School Community

Parent-Teacher Partnership NOT ENOUGH DATA

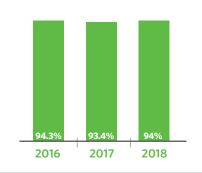
Quality of Facilities

Response Rate: < 30%

SQRP ratings based on their performance in the 2017-18 school year. An interactive version of this map, the School Locator, is available at cps.edu/schools.



Attendance





97.7%	100%
2017	2018

School Connectedness Students' reported sense of membership in the school community on the 5Essentials survey

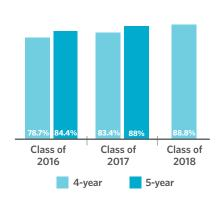


#### Suspension Practices

The percent of students who received one or more out-of-school suspensions



#### **Graduation Rate**



College Enrollment of Graduates

80%
2018

#### Early College and Career Credential Attainment



0.4%

2018

# Teachers N/A Teachers that are National Board Certified N/A Teachers that are returning from last year



Teacher attendance

1%

2017