

# 2017 School Progress Report

### Intrinsic Charter School

4540 W Belmont Ave Chicago, IL 60641 (708)887-2735 • http://intrinsicschools.org • @ChiPubSchools

#### Level 1+ Level 1 Level 2+

Not Enough Data

Level 2

Level 3

### School Quality Rating

This school received a Level 1+ rating based on the CPS School Quality Rating Policy (SQRP). More information about what this rating means and how it is calculated is available at cps.edu/sqrp.

### **Accountability Status: Not Applicable**

This school does not receive an official accountability status because its performance measures are determined by its contract with the Chicago Board of Education.

### **Student Growth**



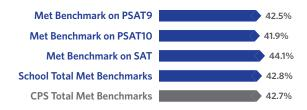
Student Growth at this school was above average, which means that students' actual 2017 PSAT and SAT composite scores were higher than their expected PSAT and SAT composite scores.



### **Student Attainment**



Student Attainment at this school met expectations, which means around half of students met college readiness benchmarks on their grade-appropriate PSAT or SAT assessment in Spring 2017.



## School Culture & Climate



This school is "Well-Organized for Improvement" which means that the school has a very strong culture and climate, suggesting the school is set up for success. Results are based on student and teacher responses to the My Voice, My School 5Essentials survey. For more information on this survey and additional measures of school culture and climate, visit cps.5-essentials.org.



**Teacher Participation Rate:** 92.7%

**Student Participation Rate:** 

97.4%

# **Creative Schools**











This school is Developing in the arts. It occasionally meets the goals and priorities of the CPS Arts Education Plan including Staffing & Instruction, Partnerships, Community & Culture and Budget & Planning. To learn more, visit cpsarts.org/creative-schools-certification.

# **Supportive Schools**



This school has not submitted an action plan to support school climate and social & emotional learning (SEL).

# **Early College and Career Programs**

Early College and Career Programs allow students to earn college credit or career credentials while still in high school.











This school has no Early College and Career Programs at this time.

# **Healthy Schools**



Students learn better at healthy schools! This school is working towards achieving Healthy CPS. Schools must earn four badges to become Healthy CPS. Learn more by visiting www.cps.edu/healthycps.

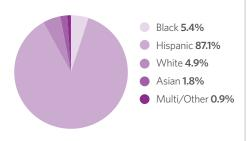
### **School Stats**

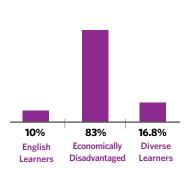
**School Type:** Charter - Traditional

**Grades Served:** 7-12 **Enrollment:** 989

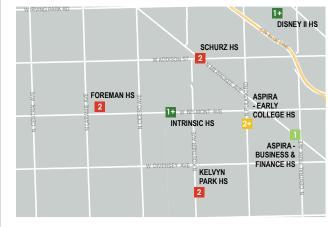
ADA Accessibility Level: Unknown

# **Demographics**





# **Neighborhood Map**



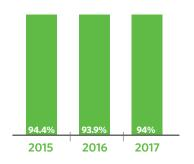
This map shows nearby schools and their SQRP ratings based on their performance in the 2016-17 school year. An interactive version of this map, the School Locator, is available at cps.edu/schools.

LEVEL 1+ LEVEL 1 LEVEL 2+

LEVEL 2 LEVEL 3

NOT ENOUGH DATA

#### **Attendance**



#### Freshmen On Track

The percent of freshmen who earned five or more credits without failing more than one semester core class

2016

2017

#### **School Connectedness**

Students' reported sense of membership in the school community on the 5Essentials survey



**NEUTRAL** 

2016

2017

### **Suspension Practices**

The percent of students who received one or more out-of-school suspensions



#### **Graduation Rate**



#### **College Enrollment of Graduates**



2016

2017

### **Early College and Career Credential Attainment**

45.2%

2016

2017

#### **One-Year Dropout Rate**

0.2%

2016

2017

### **Parent Survey**

#### **School Community**

NOT ENOUGH DATA

#### **Parent-Teacher Partnership**

**NOT ENOUGH DATA** 

#### **Quality of Facilities**

NOT ENOUGH DATA

Response Rate: < 30%

#### **Teachers**

N/A

Teachers that are National Board Certified

N/A

Teachers that are returning from last year

N/A

Teacher attendance



