

Noble - John and Eunice Johnson College Prep

6350 S Stewart Ave Chicago, IL 60621 (312)348-1888 • http://johnsoncollegeprep.noblenetwork.org • @ChiPubSchools



School Quality Rating

This school received a Level 2+ rating based on the CPS School Quality Rating Policy (SQRP). More information about what this rating means and how it is calculated is available at cps.edu/sqrp.

Accountability Status: Not Applicable

This school does not receive an official accountability status because its performance measures are determined by its contract with the Chicago Board of Education.

50th Percentile

61st

82nd

Student Growth

Student Attainment



BELOW

EXPECTATIONS

Student Growth at this school was above average, which means that students' actual 2017 PSAT and SAT composite scores were higher than their expected PSAT and SAT composite scores.

which means some students met college readiness

benchmarks on their grade-appropriate PSAT or SAT



Average PSAT9 Growth

Average PSAT10 Growth

School Culture & Climate

assessment in Spring 2017.



This school is "Well-Organized for Improvement" which means that the school has a very strong culture and climate, suggesting the school is set up for success. Results are based on student and teacher responses to the My Voice, My School 5Essentials survey. For more information on this survey and additional measures of school culture and climate, visit cps.5-essentials.org.



Creative Schools



This school is Developing in the arts. It occasionally meets the goals and priorities of the CPS Arts Education Plan including Staffing & Instruction, Partnerships, Community & Culture and Budget & Planning. To learn more, visit cpsarts.org/creative-schools-certification.

Supportive Schools



This school has not submitted an action plan to support school climate and social & emotional learning (SEL).

Early College and Career Programs

Early College and Career Programs allow students to earn college credit or career credentials while still in high school.



This school has no Early College and Career Programs at this time.

Healthy Schools



Students learn better at healthy schools! This school is working towards achieving Healthy CPS. Schools must earn four badges to become Healthy CPS. Learn more by visiting www.cps.edu/healthycps.

2017 School Progress Report

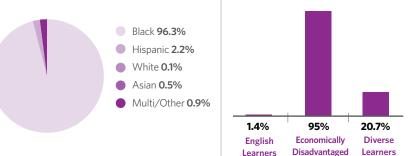
School Stats

School Type: Charter - Traditional

Enrollment: 864

ADA Accessibility Level: Inaccessible

Demographics



Grades Served: 9-12

Neighborhood Map



Parent Survey

School Community NOT ENOUGH DATA

Parent-Teacher Partnership NOT ENOUGH DATA

> **Quality of Facilities** NOT ENOUGH DATA

Response Rate: < 30%

SQRP ratings based on their performance in the 2016-17 school year. An interactive version of this map, the School Locator, is available at cps.edu/schools.

LEVEL 1 LEVEL 2+ LEVEL 2 LEVEL 3 NOT ENOUGH DATA

Attendance



Freshmen On Track The percent of freshmen who earned five or more credits without failing more than one semester core class



School Connectedness Students' reported sense of membership in the

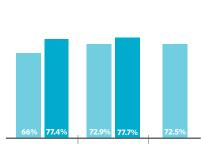
school community on the 5Essentials survey



Suspension Practices

The percent of students who received one or more out-of-school suspensions





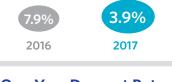
Graduation Rate

Class of Class of Class of 2015 2016 2017 4-year 5-year

College Enrollment of Graduates

86.8% 81.3% 2016 2017

Early College and Career Credential Attainment



One-Year Dropout Rate



Teachers Teachers that are National Board N/A Certified Teachers that are returning from N/A last year N/A Teacher attendance