

# 2016 School Progress Report

# **University of Chicago - Woodlawn**

6420 S University Ave Chicago, Il 60637

(773)752-8101 • http://www.uchicagocharter.org/page.cfm?p=525 • @ChiPubSchools



### **School Quality Rating**

This school recieved a Level 1 rating based on the CPS School Quality Rating Policy (SQRP). More information about what this rating means and how it is calculated is available at cps.edu/sqrp.

### **Accountability Status: Not Applicable**

This school does not receive an official accountability status because its performance measures are determined by its contract with the Chicago Board of Education.

### **Student Growth**



Student Growth at this school was above average, which means that students' 2016 ACT composite scores were greater than their predicted ACT composite scores, by 0.9 points. Growth is measured in average points above or below the average predicted score.



# **Student Attainment**



Student Attainment at this school was below average, which means ACT scores in Spring 2016 were lower than the national average score.



# **School Culture & Climate**



This school is "Well-Organized for Improvement" which means that the school has a very strong culture and climate, suggesting the school is set up for success. Results are based on student and teacher responses to the My Voice, My School 5Essentials survey. For more information on this survey and additional measures of school culture and climate, visit cps.5-essentials.org.



Teacher Participation Rate: 98.5%

Student Participation Rate: 91.5%

# **Creative Schools**



This school is Developing in the arts. It occasionally meets the goals and priorities of the CPS Arts Education Plan including Staffing & Instruction, Partnerships, Community & Culture and Budget & Planning. To learn more, visit cpsarts.org/creative-schools-certification.

# Early College and Career Programs

Early College and Career Programs allow students to earn college credit or career credentials while still in high school.











This school has no Early College and Career Programs at this time.

# **Supportive Schools**



This school did not submit an application for the Supportive School Certification.

# **Healthy Schools**



Students learn better at healthy schools! This school is working towards achieving Healthy CPS. Schools must earn four badges to become Healthy CPS. Learn more by visiting cps.edu/healthycps.

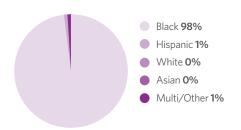
# **School Stats**

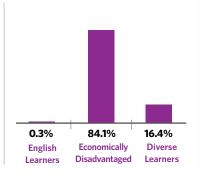
**School Type:** Charter

**Grades Served:** 6-12 Enrollment: 641

**ADA Accessibility Level:** Not Accessible

# **Demographics**





# **Neighborhood Map**



This map shows nearby schools and their SQRP ratings based on their performance in the 2015-16 school year. An interactive version of this map, the School Locator, is available at cps.edu/schools.

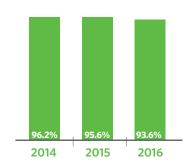
LEVEL 1

LEVEL 2+

LEVEL 2 LEVEL 3

NOT ENOUGH DATA

#### **Attendance**



#### Freshmen On Track

The percent of freshmen who earned five or more credits without failing more than one semester core class

82%

2015

# 2016

#### **School Connectedness**

Students' reported sense of membership in the school community on the 5Essentials survey



**NEUTRAL** 

2015

2016

### **Suspension Practices**

more out-of-school suspensions



2016

### **Graduation Rate**



### **College Enrollment of Graduates**

80.4%

2015

2016

## **Early College and Career Credential Attainment**

6.5%

2015

2016

### **One-Year Dropout Rate**

2015

2016

# **Parent Survey**

#### **School Community**

NOT ENOUGH DATA

#### **Parent-Teacher Partnership**

NOT ENOUGH DATA

#### **Quality of Facilities**

NOT ENOUGH DATA

Response Rate: <30%

#### **Teachers**

N/A

Teachers that are National Board Certified

N/A

Teachers that are returning from last year

N/A

Teacher attendance



The percent of students who received one or



