

2016 School Progress Report

Brian Piccolo Elementary Specialty School

1040 N Keeler Ave Chicago, II 60651

(773)534-4425 • http://piccolo.auslchicago.org/about • @ChiPubSchools

Level 1+ Level 1 Level 2+

Not Enough Data

Level 2

Level 3

School Quality Rating

This school recieved a Level 1+ rating based on the CPS School Quality Rating Policy (SQRP). More information about what this rating means and how it is calculated is available at cps.edu/sqrp.

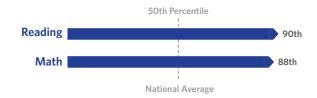
Accountability Status: Intensive Support

This school is in Intensive Support, due to being the subject of a previous school action. This means that the district will continue to oversee this school's funding allocations and Continuous Improvement Work Plan (CIWP). More information is available at cps.edu/LSC.

Student Growth



Student Growth at this school was far above average, which means the change in NWEA test scores between Spring 2015 and Spring 2016 was much greater at this school than at other schools nationally with the same pretest score.



Student Attainment



Student Attainment at this school was below average, which means NWEA test scores in Spring 2016 were lower than the national average score.



School Culture & Climate



This school is "Well-Organized for Improvement" which means that the school has a very strong culture and climate, suggesting the school is set up for success. Results are based on student and teacher responses to the My Voice, My School 5Essentials survey. For more information on this survey and additional measures of school culture and climate, visit cps.5-essentials.org.



Teacher Participation Rate: 97.4%

Student Participation Rate: 82%

Early Education Award



This school's preschool program has earned a Silver Circle of Quality award from the statewide quality rating system, meeting the quality of standards for early learning programs. For more information, visit excelerateillinois.com.

Healthy Schools



Students learn better at healthy schools! This school is working towards achieving Healthy CPS. Schools must earn four badges to become Healthy CPS. Learn more by visiting cps.edu/healthycps.

Creative Schools











This school is Excelling in the arts. It meets the goals and priorities outlined in the CPS Arts Education Plan, including Staffing & Instruction, Partnerships, Community & Culture, and Budget & Planning. To learn more, visit cpsarts. org/creative-schools-certification.

Supportive Schools



This school did not submit an application for the Supportive School Certification.

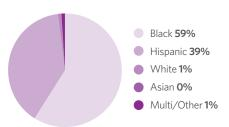
School Stats

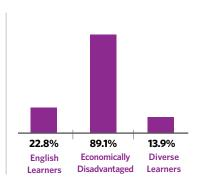
School Type: Neighborhood

Grades Served: PE-9 Enrollment: 589

ADA Accessibility Level: Not Accessible

Demographics





Neighborhood Map



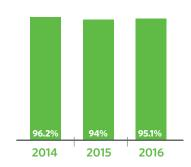
This map shows nearby schools and their SQRP ratings based on their performance in the 2015-16 school year. An interactive version of this map, the School Locator, is available at cps.edu/schools.

LEVEL 1

LEVEL 2+ LEVEL 2

LEVEL 3 NOT ENOUGH DATA

Attendance



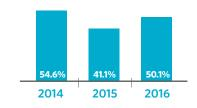
School Connectedness

Students' reported sense of membership

in the school community on the 5Essentials survey

Grades 3-8 On Track The percent of students in grades 3-8 who have an

attendance rate of 95% or greater and earned a C or higher in reading and math



English Learners

The percent of students meeting annual growth targets



41%

2015

2016

NEUTRAI

2015 2016

Suspension Practices

The percent of students who received one or more out-of-school suspensions



2015

1.3% 2016

Classroom Rigor Students' perception of rigor in

the classroom



STRONG

STRONG

2015

2016

Parent Survey

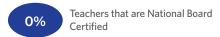
NEUTRAL

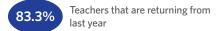
NEUTRAL

STRONG

Response Rate: 65%

Teachers





91.8% Teacher attendance

