

# 2015 School Progress Report

# **Theodore Roosevelt High School**

3436 W Wilson Ave Chicago, IL 60625 (773)534-5000 • http://rhsroughriders.org • @ChiPubSchools

# Level 1+ Level 2+ Level 2 Level 3 Not Enough Data

#### **School Quality Rating**

This school recieved a Level 2 rating based on the CPS School Quality Rating Policy (SQRP). More information about what this rating means and how it is calculated is available at cps.edu/sqrp.

# **Accountability Status: Intensive Support**

This school is in Intensive Support, based on this year's SQRP rating. This means that the district will oversee this school's funding allocations, Continuous Improvement Work Plan (CIWP) and principal evaluations. More information is available at cps.edu/LSC.

#### **Student Growth**



Student Growth at this school was below average, which means the growth in student test scores from PLAN in 2014 to ACT in 2015 was less at this school than other schools with the same pretest score.



## **Student Attainment**





# School Culture & Climate



This school is "Organized for Improvement" which means that the school has a strong culture and climate with only a few areas for improvement. Results are based on student and teacher responses to the My Voice, My School 5Essentials survey. For more information on this survey and additional measures of school culture and climate visit cps.5-essentials. org/2015.



Teacher Participation: 96.9%

Student Participation: 63.9%

# **Healthy Schools**





This school has not achieved Healthy School Certified Status. Moving forward, the district will no longer use the HealthierUS School Challenge to determine a school's status. To better measure a school's commitment to a safe and healthy learning environment, schools must earn four badges to become Healthy CPS beginning SY16-17. Learn more by emailing oshw@cps.edu.

# **Supportive Schools**



This school is in the process of being reviewed for its implementation of supports for social and emotional learning (SEL) and will receive a rating next year. For information about this new certification, visit cps.edu/sel.

# **Early College and Career Programs**

Early College and Career Programs allow students to earn college credit or career credentials while still in high school.











# **Creative Schools**









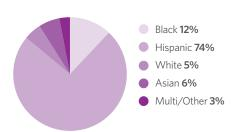
This school is Excelling in the arts. It meets the goals and priorities outlined in the CPS Arts Education Plan, including Staffing & Instruction, Partnerships, Community & Culture, and Budget & Planning. To learn more, visit cpsarts. org/creative-schools-certification.

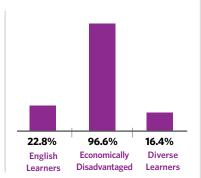
## **School Stats**

School Type: Neighborhood

**Enrollment:** 1357 **Grades Served:** 8-12

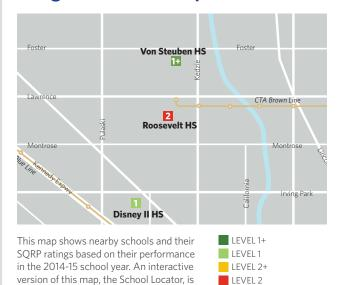
# **Demographics**



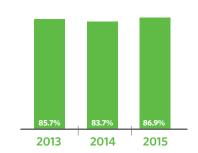


# **Neighborhood Map**

available at cps.edu/schools.



#### **Attendance**



#### Freshmen On Track

The percent of freshmen who earned five or more credits without failing more than a semester core class

73.5%

63.5%

THIS YEAR

LAST YEAR

#### **School Connectedness**

Students' reported sense of membership in the school community on the 5Essentials survey

NEUTRAL

WEAK

THIS YEAR

LAST YEAR

# **Suspension Practices**

The percent of students who received one or more out-of-school suspensions

7.2%

11.6% LAST YEAR

#### **Graduation Rate**



# College Enrollment of Graduates

47.9%

43.3%

THIS YEAR

LAST YEAR

# Early College and Career Credential Attainment

32.7%

15.5%

THIS YEAR LAST YEAR

#### **One-Year Dropout Rate**

8.9% THIS YEAR

8.9%

## **Parent Survey**

LEVEL 3

NOT ENOUGH DATA

#### **School Community**

WEAK

#### Parent-Teacher Partnership

**VERY WEAK** 

#### **Quality of Facilities**

NEUTRAL

Response Rate: 32%

#### **Teachers**

8%

Teachers that are National Board Certified

82.7%

Teachers that are returning from last year

94.7%

Teacher attendance

