

# 2015 School Progress Report

## **Noble - ITW David Speer Academy**

2456 N Mango Ave Chicago, IL 60639

(773)278-6895 • http://itwspeeracademy.noblenetwork.org/ • @ChiPubSchools

#### Level 1+

Level 1 Level 2+

Level 2 Level 3

Not Enough Data

#### **School Quality Rating**

This school recieved a Level 1+ rating based on the CPS School Quality Rating Policy (SQRP). More information about what this rating means and how it is calculated is available at cps.edu/sqrp.

#### **Accountability Status: Not Applicable**

This school does not receive an official accountability status because its performance measures are determined by its contract with the Chicago Board of Education.

#### **Student Growth**



CPS does not have enough information about students' EPAS test scores from this school to determine its growth compared to other schools nationally.

**ACT Average Growth** 

National Average

50th Percentile

#### **Student Attainment**



CPS does not have enough information about students' ACT scores from this school to determine its attainment compared with national average attainment.

ACT Average Score

50th Percentile

## **School Culture & Climate**



This school is "Well-Organized for Improvement" which means that the school has a very strong culture and climate, suggesting the school is set up for success. Results are based on student and teacher responses to the My Voice, My School 5Essentials survey. For more information on this survey and additional measures of school culture and climate, visit cps.5-essentials.org/2015.



Teacher Participation: 99.9%

Student Participation: 94.9%

# **Healthy** Schools





This school has not achieved Healthy School Certified Status. Moving forward, the district will no longer use the HealthierUS School Challenge to determine a school's status. To better measure a school's commitment to a safe and healthy learning environment, schools must earn four badges to become Healthy CPS beginning SY16-17. Learn more by emailing oshw@cps.edu.

## **Supportive Schools**



This school is in the process of being reviewed for its implementation of supports for social and emotional learning (SEL) and will receive a rating next year. For information about this new certification, visit cps.edu/sel.

## **Early College and Career Programs**

Early College and Career Programs allow students to earn college credit or career credentials while still in high school.











This school has no Early College and Career Programs at this time.

## Creative Schools









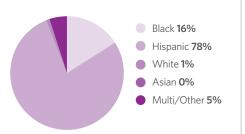
This school has an arts designation of Incomplete Data, and may or may not meet the goals and priorities of the CPS Arts Education Plan, but the school has insufficient data available to complete an assessment. To learn more, visit cpsarts.org/creative-schools-certification.

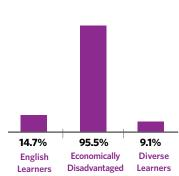
#### **School Stats**

**School Type:** Charter

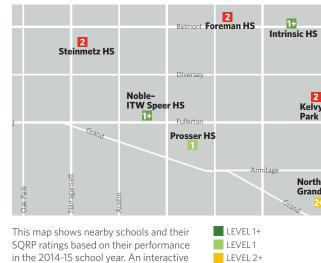
**Grades Served: 8-10 Enrollment: 286** 

## **Demographics**





## **Neighborhood Map**

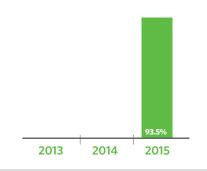


in the 2014-15 school year. An interactive version of this map, the School Locator, is available at cps.edu/schools.

LEVEL 3 NOT ENOUGH DATA

LEVEL 2

#### **Attendance**



#### Freshmen On Track

The percent of freshmen who earned five or more credits without failing more than a semester core class



**THIS YEAR** 

LAST YEAR

#### **School Connectedness**

Students' reported sense of membership in the school community on the 5Essentials survey

> **STRONG** THIS YEAR



## LAST YEAR

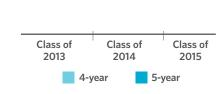
#### **Suspension Practices**

The percent of students who received one or more out-of-school suspensions





## **Graduation Rate**



#### **College Enrollment of Graduates**





## **THIS YEAR**

#### **Early College and Career Credential Attainment**





#### LAST YEAR

#### **One-Year Dropout Rate**

1.8% **THIS YEAR** 



## **Parent Survey**

**School Community** 

NOT ENOUGH DATA

**Parent-Teacher Partnership** 

NOT ENOUGH DATA

**Quality of Facilities** NOT ENOUGH DATA

Response Rate: < 30%

#### **Teachers**



Teachers that are National Board Certified



Teachers that are returning from last year



Teacher attendance

