

# 2015 School Progress Report

#### Frazier Prospective IB Magnet ES

4027 W Grenshaw St Chicago, IL 60624 (773)534-6880 • http://www.fraziermagnet.org • @ChiPubSchools

# Level 1+ Level 1 Level 2+ Level 2 Level 3 Not Enough Data

#### **School Quality Rating**

This school recieved a Level 1 rating based on the CPS School Quality Rating Policy (SQRP). More information about what this rating means and how it is calculated is available at cps.edu/sqrp.

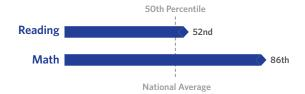
#### **Accountability Status: Good Standing**

This school is in Good Standing, based on this and last year's SQRP ratings. This means that the Local School Council (LSC) will oversee this school's funding allocations, Continuous Improvement Work Plan (CIWP) and principal evaluations. More information is available at cps.edu/LSC

#### **Student Growth**



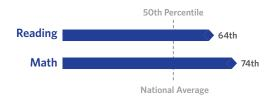
Student Growth at this school was above average, which means the change in NWEA test scores between Spring 2014 and Spring 2015 was greater at this school than at other schools nationally with the same pretest score.



#### **Student Attainment**



Student Attainment at this school was above average, which means NWEA test scores in Spring 2015 were higher than the national average score.



#### **School Culture & Climate**



This school is "Organized for Improvement" which means that the school has a strong culture and climate with only a few areas for improvement. Results are based on student and teacher responses to the My Voice, My School 5Essentials survey. For more information on this survey and additional measures of school culture and climate, visit cps.5-essentials. org/2015.



Teacher Participation: 99.9%

**Student Participation:** 

85.2%

### **Early Education Award**

This school does not have a preschool program.

## Healthy Schools





This school has not achieved Healthy School Certified Status. Moving forward, the district will no longer use the HealthierUS School Challenge to determine a school's status. To better measure a school's commitment to a safe and healthy learning environment, schools must earn four badges to become Healthy CPS beginning SY16-17. Learn more by emailing oshw@cps.edu.

#### **Creative Schools**



This school is Developing in the arts. It occasionally meets the goals and priorities of the CPS Arts Education Plan including Staffing & Instruction, Partnerships, Community & Culture and Budget & Planning. To learn more, visit cpsarts.org/creative-schools-certification.

#### Supportive Schools




This school is in the process of being reviewed for its implementation of supports for social and emotional learning (SEL) and will receive a rating next year. For information about this new certification, visit www.cps.edu/sel.

#### **School Stats**

School Type: Magnet

**Enrollment:** 292 **Grades Served:** K-8

## **Demographics**



#### **Neighborhood Map**



This map shows nearby schools and their SQRP ratings based on their performance in the 2014-15 school year. An interactive version of this map, the School Locator, is available at cps.edu/schools.

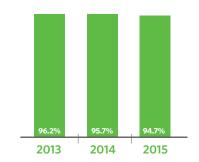
LEVEL 2+
LEVEL 2
LEVEL 3

LEVEL 1+

LEVEL 1

NOT ENOUGH DATA

#### **Attendance**

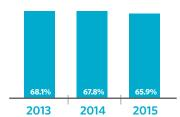


Grades 3-8 On Track

Learners

Disadvantaged

Learners



**English Learners** 

The percent of students meeting annual

growth targets

**Parent Survey** 

STRONG

**Parent-Teacher Partnership** 

NEUTRAL

Quality of Facilities

STRONG

Response Rate: 73%

#### **School Connectedness**

Students' reported sense of membership in the school community on the 5Essentials survey

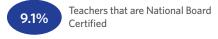


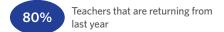


THIS YEAR

LAST YEAR

#### **Teachers**





94.5% Teacher attendance

#### **Classroom Rigor**

Students' perception of rigor in the classroom



**THIS YEAR** 



LAST YEAR

#### **Suspension Practices**

The percent of students who received one or more out-of-school suspensions



THIS YEAR

13.2%

LAST YEAR

YEAR LAST YEAR