

2015 School Progress Report

Adam Clayton Powell Paideia Community Academy ES

7511 S South Shore Dr Chicago, IL 60649 (773)535-6650 • @ChiPubSchools

Level 1+ Level 1

Level 2+ Level 2 Level 3 Not Enough Data

School Quality Rating

This school does not have enough data for a rating according to the CPS School Quality Rating Policy (SQRP) at this time. To learn more, visit: cps.edu/sqrp.

Accountability Status: Good Standing

This school is in Good Standing, based on this and last year's SQRP ratings. This means that the Local School Council (LSC) will oversee this school's funding allocations, Continuous Improvement Work Plan (CIWP) and principal evaluations. More information is available at cps.edu/LSC

Student Growth



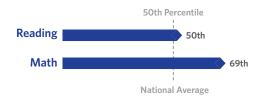
CPS does not have enough information about students' NWEA test scores from this school to determine its growth compared to other schools nationally.



Student Attainment



Student Attainment at this school was average, which means NWEA test scores in Spring 2015 were about the same as the national average score.



School Culture & Climate



This school is "Well-Organized for Improvement" which means that the school has a very strong culture and climate, suggesting the school is set up for success. Results are based on student and teacher responses to the My Voice, My School 5Essentials survey. For more information on this survey and additional measures of school culture and climate, visit cps.5-essentials.org/2015.



Teacher Participation:

96.8%

Student Participation:

99.9%

Early Education Award

This school does not have a preschool program.

Healthy Schools





This school has not achieved Healthy School Certified Status. Moving forward, the district will no longer use the HealthierUS School Challenge to determine a school's status. To better measure a school's commitment to a safe and healthy learning environment, schools must earn four badges to become Healthy CPS beginning SY16-17. Learn more by emailing oshw@cps.edu.

Creative Schools



This school is Excelling in the arts. It meets the goals and priorities outlined in the CPS Arts Education Plan, including Staffing & Instruction, Partnerships, Community & Culture, and Budget & Planning. To learn more, visit cpsarts. org/creative-schools-certification.

Supportive Schools



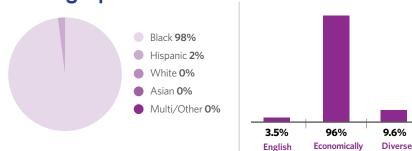
This school is in the process of being reviewed for its implementation of supports for social and emotional learning (SEL) and will receive a rating next year. For information about this new certification, visit www.cps.edu/sel.

School Stats

School Type: Neighborhood

Enrollment: 575 **Grades Served:** K-8

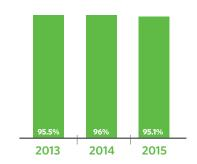
Demographics



Neighborhood Map



Attendance

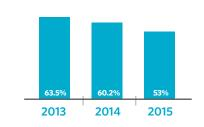


Grades 3-8 On Track

Learners

Disadvantaged

Learners



English Learners

The percent of students meeting annual

growth targets

School Connectedness

Students' reported sense of membership in the school community on the 5Essentials survey



NEUTRAL

THIS YEAR

LAST YEAR

Suspension Practices

The percent of students who received one or more out-of-school suspensions



50%

THIS YEAR

6%

50%

LAST YEAR

LAST YEAR

Parent Survey

NOT ENOUGH DATA

School Community

NEUTRAL

Parent-Teacher Partnership

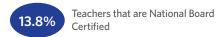
WEAK

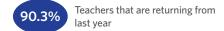
Quality of Facilities

STRONG

Response Rate: > 75%

Teachers





94.3% Teacher attendance

Classroom Rigor

Students' perception of rigor in the classroom





THIS YEAR

LAST YEAR