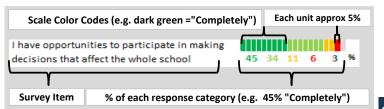
#### **TONTI**

#### **HOW TO READ THIS REPORT**



# **RESPONSE RATE**

My School's Response Rate

- Results not reported for schools with a response rate less than 25%.
- · Response rate estimated by dividing the school's April 2019 enrollment by total number of children parents report having at the school.

# SCHOOL RECOMMENDATION

How likely are parents to recommend this school, on a scale of 1 to 10?

My School's Average Score

48%

## SCHOOL COMMUNITY

My School's Score 64 **STRONG** 

How much do you agree with the following statements about your child's school?



The support staff (custodians, clerks, cafeteria staff, security) seem to care about the students The school invites me to meetings and special school events

I know what the important issues are in the school

I have opportunities to participate in making decisions that affect the whole school community

# 

%

%

**75** 21 4 **1** 

# PARENT-TEACHER PARTNERSHIP

My School's Score 75 **STRONG** 

How much do you agree with the following statements about your child's

SCALE:



I am comfortable sharing my concerns with this teacher(s)

My child will be more successful as an adult because of this teacher(s)

The teacher(s) lets me know what they are working The teacher(s) contacts me personally to discuss my

child (strengths, weaknesses, etc.) The teacher(s) provides suggestions for how to support my child in school

Network - ISP

#### **MEASURE SCORES**

 Scores are calculated by aggregating the response items in that measure, giving more weight to those reponse items that are harder to agree with.

• Because schools are compared to other schools in the district, performance may be labeled "weak" despite having a majority of positive responses to individual items.

#### SCORE SCALE

80-100 VERY STRONG STRONG


NEUTRAL 20-39 WEAK

0-19 VERY WEAK

### **SURVEYED PARENT RACE**

2 WHITE AFRICAN AMERICAN/BLACK LATIN X 93 ASIAN MULTIRACIAL

OTHER/NOT SPECIFIED



# SCHOOL SAFETY

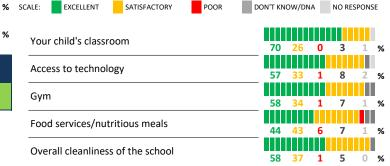
How much do you agree with the following statements about your child's school?

SCALE: COMPLETELY MOSTLY A LITTLE	NOT AT ALL	NO F	RESPONSE	Ε
My child is safe going to and from school	70 <b>27</b>	1 :	<b>1</b> 0	<b>%</b>
My child is safe at school	70 28	1 :	1 1	<b>%</b>
My child feels like they are part of a community at				
this school	69 <b>27</b>	2 :	1 1	%
My child's social and emotional needs are met at				
this school	62 34	2	1 1	%
Bullying is NOT a problem at this school				
	44 32	8 1	2 4	%

## **QUALITY OF FACILITIES**

My School's Score 68 **STRONG** 

How would you rate the quality of the following facilities at your school?



## **ADDITIONAL ITEMS**

How much do you garee with the following statements?

now much do you agree with the johowing stateme	111.5:
SCALE: COMPLETELY MOSTLY A LITTLE	NOT AT ALL NO RESPONSE
The school's policies and programs reflect the	
diversity of the families in the community	52 45 1 1 1 %
Students and parents are treated fairly regardless	
of social or cultural background	69 30 1 <b>0</b> 0 %
There are many different ways I can be involved	
with the school	66 30 <b>3 1</b> 0 %



School ID - 610203