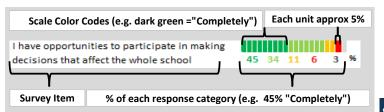
HOW TO READ THIS REPORT



RESPONSE RATE

My School's Response Rate

47%

- Results not reported for schools with a response rate less than 30%
- Response rate estimated by dividing the school's April 2016 enrollment by total number of children parents report having at the school.

SCHOOL RECOMMENDATION

How likely are parents to recommend this school, on a scale of 1 to 10?

My School's Average Score

7.6

SCHOOL COMMUNITY

My School's Score 39 WEAK	My School's Score	39	WEAK

How much do you agree with the following statements about your child's school?

COMPLETELY MOSTLY A LITTLE NOT AT ALL NO RESPONSE SCALF: The office staff greets visitors warmly

The support staff (custodians, clerks, cafeteria staff, security) seem to care about the students The school invites me to meetings and special school events

I know what the important issues are in the school I have opportunities to participate in making

decisions that affect the whole school community

%

%

58 23 8 8

PARENT-TEACHER PARTNERSHIP

My School's Score	40	NEUTRAL

How much do you agree with the following statements about your child's



The teacher(s) contacts me personally to discuss my

child (strengths, weaknesses, etc.) The teacher(s) provides suggestions for how to support my child in school

School ID - 610274 Network - AUSL

MEASURE SCORES

 Scores are calculated by aggregating the response items in that measure, giving more weight to those reponse items that are harder to agree with.

• Because schools are compared to other schools in the district, performance may be labeled "weak" despite having a majority of positive responses to individual items.

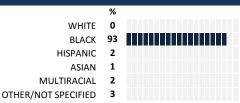
SCORE SCALE

80-100 VERY STRONG STRONG

NEUTRAL 20-39 WEAK

0-19 VERY WEAK

SURVEYED PARENT RACE



SCHOOL SAFETY

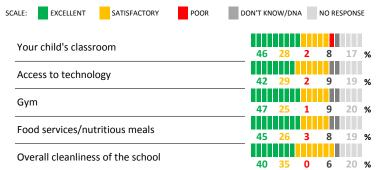
How much do you agree with the following statements about your child's school?

SCALE: COMPLETELY MOSTLY A LITTLE	NOT AT ALL NO RESPONSE
My child is safe going to and from school	54 22 3 1 19 %
My child is safe at school	51 24 3 0 22 %
My child feels like they are part of a community at	
this school	49 19 9 2 20 %
My child's social and emotional needs are met at	
this school	47 19 12 2 21 %
Bullying is NOT a problem at this school	
bullying is 1401 a problem at this school	36 14 18 13 20 %

QUALITY OF FACILITIES

My School's Score	64	STRONG
-------------------	----	--------

How would you rate the quality of the following facilities at your school?



ADDITIONAL ITEMS

How much do you garee with the following statements?

now mach ab you agree with the joilowing statements:					
SCALE: COMPLETELY MOSTLY A LITTLE	NOT AT ALL NO RESPONSE				
The school's policies and programs reflect the					
diversity of the families in the community	40 32 9 3 17 %				
Students and parents are treated fairly regardless					
of social or cultural background	47 26 6 3 19 %				
There are many different ways I can be involved					
with the school	46 25 5 5 19 %				

