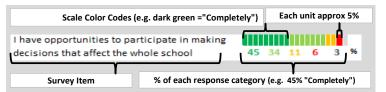
## **EVERGREEN**

# MY VOICE, MY SCHOOL Parent/Guardian Survey 2017 Report

### **HOW TO READ THIS REPORT**



#### **MEASURE SCORES**

 Scores are calculated by aggregating the response items in that measure, giving more weight to those reponse items that are harder to agree with.

· Because schools are compared to other schools in the district, performance may be labeled "weak" despite having a majority of positive responses to individual items.

# SCORE SCALE 80-100 VERY STRONG STRONG

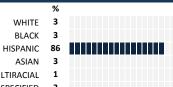
NEUTRAL WFAK 0-19 VERY WEAK

### **RESPONSE RATE**

### My School's Response Rate 49%

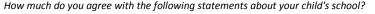
- Results not reported for schools with a response rate less than 30%.
- · Response rate estimated by dividing the school's April 2016 enrollment by total number of children parents report having at the school.

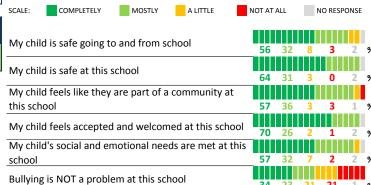
## **SURVEYED PARENT RACE**



MULTIRACIAL OTHER/NOT SPECIFIED

# **SCHOOL SAFETY**





## SCHOOL RECOMMENDATION

How likely are parents to recommend this school, on a scale of 1 to 10?

My School's Average Score

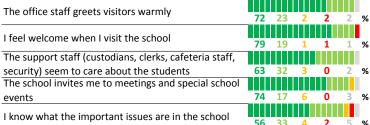
8.7

48 32 11 **3** 

25

## SCHOOL COMMUNITY





I have opportunities to participate in making decisions



SCALE: EXCELLENT

My School's Score	75	STRONG
-------------------	----	--------

DON'T KNOW/DNA NO RESPONSE

How would you rate the quality of the following facilities at your school?

SATISFACTORY

Your child's classroom	
	57 28 0 14 1 %
Access to technology	69 22 1 6 2 %
Library	
	61 25 <b>2</b> 11 2 %
Gym	
	65 27 1 5 2 %
Food services/nutritious meals	
	46 33 10 8 3 %
Overall cleanliness of the school	
	<b>72 21 0 3</b> 4 %

## PARENT-TEACHER PARTNERSHIP

that affect the whole school community

My School's Score	44	NEUTRAL
-------------------	----	---------

How much do you agree with the following statements about your child's						
teacher?						
SCALE: COMPLETELY MOSTLY A LITTLE	NOT AT A	ALL	1	IO RESP	ONSE	
The teacher(s) respects me						
The teacher(s) respects the	80	19	0	0	1	%
The teacher(s) does his or her best to help my child						
learn	80	18	1	0	1	%
The teacher(s) always has my child's best interest in						
mind	79	21	0	1	0	%
I am comfortable sharing my concerns with this						
teacher(s)	74	19	3	3	2	%
My child can learn a lot from this teacher(s)						
	75	22	1	0	2	%
My child will be more successful as an adult because						
of this teacher(s)	69	27	2	0	2	%
The teacher(s) let me know what they are working					ш	
on in class	52	31	9	5	3	%
The teacher(s) contacts me personally to discuss my						
child (strengths, weaknesses)	48	28	9	12	3	%
The teacher(s) provides suggestions for how to						

# **ADDITIONAL ITEMS**

SCALE: COMPLETELY MOSTLY A LITTLE	NOT AT ALL NO RESPONSE
I'm happy with my child's summer learning	
opportunities.	<b>56 28 9 3 3</b> %
I feel like grading practices in this school are fair	
Tree like grading practices in this school are fair	64 27 5 0 3 %
The children at this school respect the school staff	
	<b>59</b> 30 8 <b>1</b> 3 %
chool ID - 610319 Network - Network 8	



support my child in school