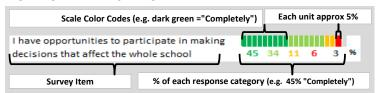
LOGANDALE

MY VOICE, MY SCHOOL Parent/Guardian Survey 2016 Report

HOW TO READ THIS REPORT



MEASURE SCORES

- Scores are calculated by aggregating the response items in that measure, giving more weight to those reponse items that are harder to agree with.
- Because schools are compared to other schools in the district, performance may be labeled "weak" despite having a majority of positive responses to individual items.

SCORE SCALE 80-100 VERY STRONG STRONG NEUTRAL WFAK

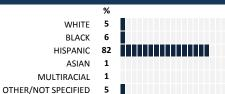
0-19 VERY WEAK

RESPONSE RATE

My School's Response Rate 44%

- Results not reported for schools with a response rate less than 30%.
- · Response rate estimated by dividing the school's April 2016 enrollment by total number of children parents report having at the school.

SURVEYED PARENT RACE



SCHOOL RECOMMENDATION

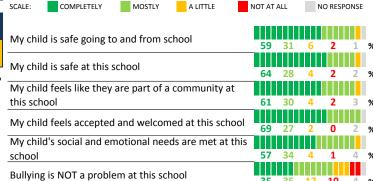
How likely are parents to recommend this school, on a scale of 1 to 10?

My School's Average Score

8.6

SCHOOL SAFETY

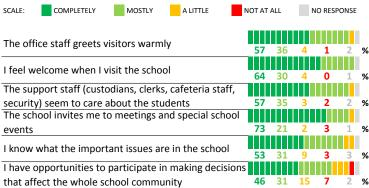
How much do you agree with the following statements about your child's school?



SCHOOL COMMUNITY

My School's Score	53	NEUTRAL
-------------------	----	---------

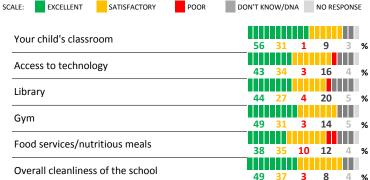
How much do you agree with the following statements about your child's school?



QUALITY OF FACILITIES

My School's Score	51	NEUTRAL
-------------------	----	---------

How would you rate the quality of the following facilities at your school?



PARENT-TEACHER PARTNERSHIP

My School's Score	45	NEUTRAL

iviy School's Score	45	l N	IEU I K	AL	
How much do you agree with the following statements about your child's					_
teacher?					
SCALE: COMPLETELY MOSTLY A LITTLE	NOT AT	ALL	NO RES	PONSE	
The teacher(s) respects me					
	82	14	3 0	1 %	
The teacher(s) does his or her best to help my c	hild				
learn	80	17	3 0	0_%	,
The teacher(s) always has my child's best intere	st in				
mind	73	22	3 0	3 %	
I am comfortable sharing my concerns with this					
teacher(s)	74	19	5 0	2 %	
My child can learn a lot from this teacher(s)					
My child carried in a loc from this teacher(s)	76	20	3 0	0 %	,
My child will be more successful as an adult bec	ause				9
of this teacher(s)	67	26	4 1	2 %	,
The teacher(s) let me know what they are worki	ing				
on in class	65	20	11 2	2 %	
The teacher(s) contacts me personally to discuss	s my				_
child (strengths, weaknesses)	54	22	14 8	2 %	, '
The teacher(s) provides suggestions for how to					

ADDITIONAL ITEMS

How much do you agree with the following statements?

	SCALE:	COMPLETELY	MOSTLY	A LITTLE	NOT AT ALL	NO RESPONS	E
,							
I'm happy with my child's summer learning							
,	opportur	nities.			43 36	13 5 3	%
	I fool like	aradina practic	tices in this school are fair				
,	I feel like grading practices in this school are fair			53 34	7 3 3	%	
	The children at this school respect the school staff						
,	THE CHIC	il eli at tilis scrio	or respect the	scrioor starr	50 41	4 3 3	%
	School ID -	610325	Network	- Network 4	ļ		



support my child in school