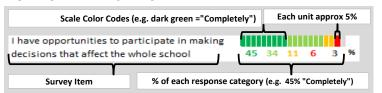
HOW TO READ THIS REPORT



MEASURE SCORES

- Scores are calculated by aggregating the response items in that measure, giving more weight to those reponse items that are harder to agree with.
- Because schools are compared to other schools in the district, performance may be labeled "weak" despite having a majority of positive responses to individual items.



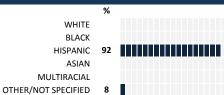
0-19 VERY WEAK

RESPONSE RATE

My School's Response Rate 36%

- Results not reported for schools with a response rate less than 30%
- Results not reported for subgroups of less than 10; however, subgroup responses are included in school's aggregate ("All") results.
- · Response rate estimated by dividing the school's April 2014 enrollment by total number of children parents report having at the school.

SURVEYED PARENT RACE



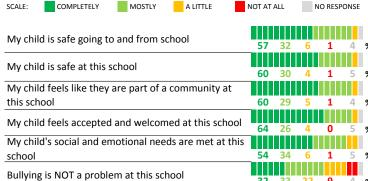
SCHOOL RECOMMENDATION

My School's Average Score

9.1

SCHOOL SAFETY

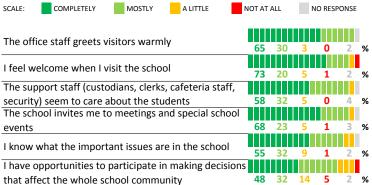
How much do you agree with the following statements about your child's school?



SCHOOL COMMUNITY

My School's Score 58	NEUTRAL
----------------------	---------

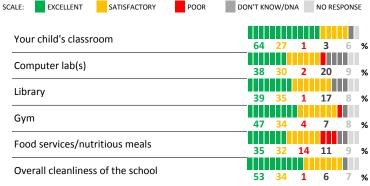
How much do you agree with the following statements about your child's school?



QUALITY OF FACILITIES

NEUTRAL

How would you rate the quality of the following facilities at your school?



PARENT-TEACHER PARTNERSHIP

My School's Score	65	STRONG
-------------------	----	--------

How much do you agree with the following statements	abou	t you	r chil	d's			
teacher?							
SCALE: COMPLETELY MOSTLY A LITTLE	NOT AT ALL NO RESPONSE						
The teacher(s) respects me							
	86	10	1	1	2	%	
The teacher(s) does his or her best to help my child							
learn	86	11	1	1	1	%	
The teacher(s) always has my child's best interest in							
mind	82	14	1	1	2	%	
I am comfortable sharing my concerns with this							l,
teacher(s)	79	17	2	1	1	%	ŕ
My child can learn a lot from this teacher(s)							
	84	13	2	1	1	%	
My child will be more successful as an adult because		Ш					S
of this teacher(s)	74	18	3	1	3	%	
The teacher(s) let me know what they are working							I
on in class	71	16	9	2	2	%	(
The teacher(s) contacts me personally to discuss my		Ш					1
child (strengths, weaknesses)	64	19	10	4	4	%	_
The teacher(s) provides suggestions for how to							٦

ADDITIONAL ITEMS

How much do you agree with the following statements?

	SCALE:	COMPLETELY	MOSTLY	A LITTLE	NOT AT ALI		NO RES	PONSE	E
,									
I'm happy with my child's summer learning									
opportunities.				38 39	14	3	7	%	
	I feel like grading practices in this school are fair								
,					52 38	3 5	1	4	%
	The children at this school respect the school staff								
,	The children at this school respect the school stail				53 38	3 4	1	5	%
	School ID -	609772	Network -	Network 13					



support my child in school

Office of Accountability

70 18

November 2014