

## 2019 School Progress Report

### **Ombudsman Chicago- West**

2401 W Congress Pkwy Chicago, IL 60612 (312)243-1550 • https://chicago.ombudsman.com • @ChiPubSchools

# Level 1+ Level 2+ Level 2 Level 3

Not Enough Data

#### **School Quality Rating**

This school received a Level 2 rating based on the CPS School Quality Rating Policy (SQRP). More information about what this rating means and how it is calculated is available at cps.edu/sqrp.

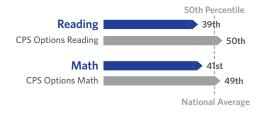
#### **Accountability Status: Not Applicable**

This school does not receive an official accountability status because its performance measures are determined by its contract with the Chicago Board of Education.

#### **Student Growth**



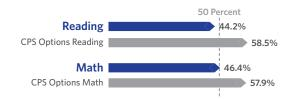
Student Growth measures the change in STAR test scores between two points in time: either fall to spring, winter to spring, or fall to winter depending on available test scores. The growth at this school is average, which means the students at this school generally showed about the same growth as students nationally with the same pretest scores.



### **Students Making Growth Targets**



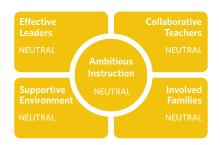
Students Making Growth Targets is the percent of students who reached the 40th percentile growth on STAR. This school has a moderate number students reaching this level of growth.



#### **School Culture & Climate**



This school is "Moderately Organized for Improvement" which means that the school has both strengths and weaknesses in their culture and climate. Results are based on student and teacher responses to the My Voice, My School 5Essentials survey. For more information on this survey and additional measures of school culture and climate visit https://www.5-essentials.org/cps/5e/2019/.



Teacher Participation Rate: 94.7%

Student Participation Rate:

75.8%

#### **Creative Schools**



Certification not yet available; data from this school is still under review.

### **Supportive Schools**



This school has put in place systems and structures to support social and emotional learning (SEL). This may include SEL action plans, ongoing training for teachers and staff, partnerships with community organizations, time for SEL in the master schedule, and/or targeted and intensive SEL services.

## **World Languages**

Languages offered at this school: Spanish



This school did not have students who earned the State Seal of Biliteracy in SY 18-19.

#### **Early College and Career Programs**

Early College and Career Programs allow students to earn college credit or career credentials while still in high school.











This school has no Early College and Career Programs at this time.

#### **Healthy Schools**



Students learn better at healthy schools! This charter school opted not to participate in the Healthy CPS Initiative and does not receive a rating from the District. Charter schools are still required to follow non-instructional health related policies.

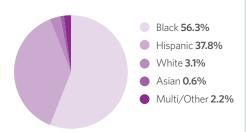
#### **School Stats**

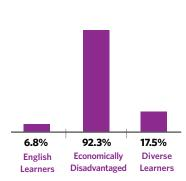
School Type: ALOP - Options

**Grades Served:** 9-12 **Enrollment: 325** 

ADA Accessibility Level: Unknown

### **Demographics**





Stabilization Rate The percent of students who remain enrolled. completed the program, graduated or transferred

2018

**Students Passing All** 

of Their Classes

81.1%

2019

22.2%

2019

### **Neighborhood Map**



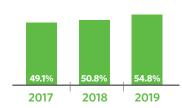
Options school. An interactive version of this map, the School Locator, is available at cps.edu/schools.

LEVEL 3 NOT ENOUGH DATA

LEVEL 2+

LEVEL 2

#### **Attendance**



#### **Growth in Attendance**

The percent of students with at least 90% attendance or have improved by at least 3 percentage points

**Suspension Practices** 

The percent of students who received one or more out-of-school suspensions





2018

1.7%

2019

12.3%

2019

### **One-Year Graduation Rate**



22.0%

2018

82.8%

2017



#### **Parent Survey**

#### **School Community**

WEAK

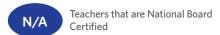
**Parent-Teacher Partnership** 

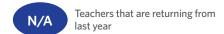
WEAK

NEUTRAL

Response Rate: 62%

#### **Teachers**





N/A Teacher attendance

