

# 2019 School Progress Report

# **YCCS-Community Youth Development Institute HS**

7836 S Union Ave Chicago, IL 60620 (773)224-2273 • https://www.cydihs.org • @ChiPubSchools

# Level 1+ Level 1 Level 2+ Level 2 Level 3 Not Enough Data

#### **School Quality Rating**

This school received a Level 1 rating based on the CPS School Quality Rating Policy (SQRP). More information about what this rating means and how it is calculated is available at cps.edu/sqrp.

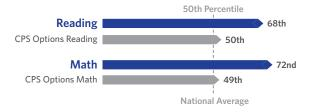
#### **Accountability Status: Not Applicable**

This school does not receive an official accountability status because its performance measures are determined by its contract with the Chicago Board of Education.

#### **Student Growth**



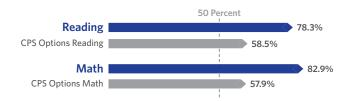
Student Growth measures the change in STAR test scores between two points in time: either fall to spring, winter to spring, or fall to winter depending on available test scores. The growth at this school is far above average, which means the students at this school generally showed much higher growth than students nationally with the same pretest scores.



# **Students Making Growth Targets**



Students Making Growth Targets is the percent of students who reached the 40th percentile growth on STAR. This school has a very high number students reaching this level of growth.



### School Culture & Climate



This school is "Organized for Improvement" which means that the school has a strong culture and climate with only a few areas for improvement. Results are based on student and teacher responses to the My Voice, My School 5Essentials survey. For more information on this survey and additional measures of school culture and climate visit https://www.5-essentials.org/cps/5e/2019/.



Teacher Participation Rate: 99.9%

Student Participation Rate:

69.5%

# **Creative Schools**



oming soo

Certification not yet available; data from this school is still under review.

## **Early College and Career Programs**

Early College and Career Programs allow students to earn college credit or career credentials while still in high school.











This school has no Early College and Career Programs at this time.

# World Languages

**Supportive Schools** 



**Languages offered at this school:** This school is not offering World Language courses as of SY 18-19.

This school did not have students who earned the State Seal of Biliteracy in SY 18-19.

This school has not submitted an action plan to support school

climate and social & emotional learning (SEL).

# **Healthy Schools**



Students learn better at healthy schools! This charter school opted not to participate in the Healthy CPS Initiative and does not receive a rating from the District. Charter schools are still required to follow non-instructional health related policies.

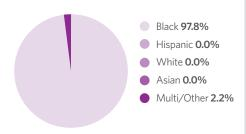
### **School Stats**

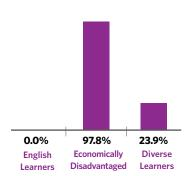
**School Type:** Charter - Options

**Enrollment:** 138 **Grades Served:** 9-12

ADA Accessibility Level: Unknown

# **Demographics**

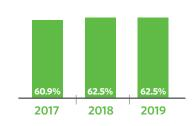




# **Neighborhood Map**



#### **Attendance**



#### **Growth in Attendance**

The percent of students with at least 90% attendance or have improved by at least 3 percentage points





2018

2019

# **Suspension Practices**

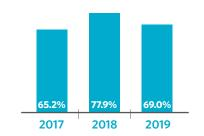
The percent of students who received one or more out-of-school suspensions





#### Stabilization Rate

The percent of students who remain enrolled, completed the program, graduated or transferred



# Students Passing All of Their Classes



62.4%

2018

2019

#### **One-Year Graduation Rate**



78.9%

2018

2019

## **Parent Survey**

LEVEL 3

NOT ENOUGH DATA

#### **School Community**

NEUTRAL

#### **Parent-Teacher Partnership**

STRONG

#### **Quality of Facilities**

VERY STRONG

Response Rate: 40%

#### **Teachers**



Teachers that are National Board Certified



Teachers that are returning from last year



Teacher attendance

