

# 2019 School Progress Report

## **Back of the Yards IB HS**

2111 W 47th St Chicago, IL 60609 (773)535-7320 • https://boycp.org/ • @ChiPubSchools

Level 1+
Level 1
Level 2+
Level 2
Level 3
Not Enough Data

#### School Quality Rating

This school received a Level 1 rating based on the CPS School Quality Rating Policy (SQRP). More information about what this rating means and how it is calculated is available at cps.edu/sqrp.

#### Accountability Status: Good Standing

This school is in Good Standing, based on this and last year's SQRP ratings. This means that the Local School Council (LSC) will oversee this school's funding allocations and Continuous Improvement Work Plan (CIWP). More information is available at cps.edu/LSC


50th Percentile

90th

## **Student Growth**



Student Growth at this school was average, which means that students' actual 2019 PSAT and SAT composite scores were close to their expected PSAT and SAT composite scores.

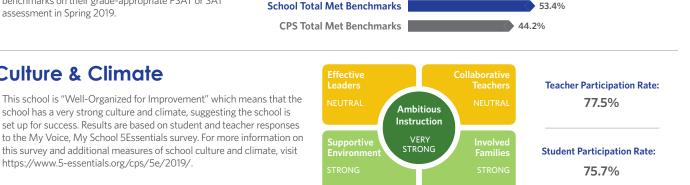


## **Student Attainment**

MET
EXPECTATIONS

WELL ORGANIZED

Student Attainment at this school met expectations, which means around half of students met college readiness benchmarks on their grade-appropriate PSAT or SAT assessment in Spring 2019.



School Culture & Climate

## Creative Schools



Certification not yet available; data from this school is still under review

https://www.5-essentials.org/cps/5e/2019/.

## **Supportive Schools**



This school has developed an action plan to support social and emotional learning (SEL). Leaders and staff have assessed their school climate, and they are beginning to adopt best practices to support SEL for all students.

#### World Languages





This school had students who earned the State Seal of Biliteracy in SY 18-19.

## Early College and Career Programs

Early College and Career Programs allow students to earn college credit or career credentials while still in high school.



## **Healthy Schools**



Students learn better at healthy schools! This school achieved Healthy CPS and demonstrates a commitment to a healthy learning environment. Schools must earn 90% of all criteria to become Healthy CPS. Learn more by visiting www.cps.edu/healthycps.

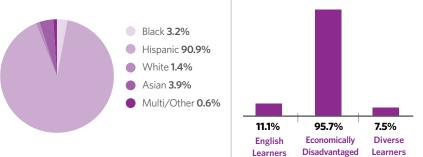
## **School Stats**

School Type: District - Traditional

Enrollment: 1,069

ADA Accessibility Level: Usable

## Demographics



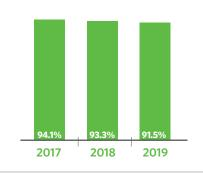
Grades Served: 9-12

#### **Neighborhood Map**



SQRP ratings based on their performance in the 2018-19 school year. An interactive version of this map, the School Locator, is available at cps.edu/schools. LEVEL 1+ LEVEL 1 LEVEL 2+ LEVEL 2 LEVEL 3 NOT ENOUGH DATA

Attendance



#### **Freshmen On Track** The percent of freshmen who earned five or more credits without failing more than one semester core class



#### School Connectedness Students' reported sense of membership in the

school community on the 5Essentials survey



#### Suspension Practices

The percent of students who received one or more out-of-school suspensions



Graduation Rate

College Enrollment of Graduates

 73.3%
 84.0%

 2018
 2019

#### Early College and Career Credential Attainment

62.8%	62.7%	
2018	2019	

### One-Year Dropout Rate



#### **Parent Survey**

