

2019 School Progress Report

Bowen High School

2710 E 89th St Chicago, IL 60617 (773)535-7650 • https://www.bowenhs.org • @ChiPubSchools



School Quality Rating

This school received a Level 2 rating based on the CPS School Quality Rating Policy (SQRP). More information about what this rating means and how it is calculated is available at cps.edu/sqrp.

Accountability Status: Intensive Support

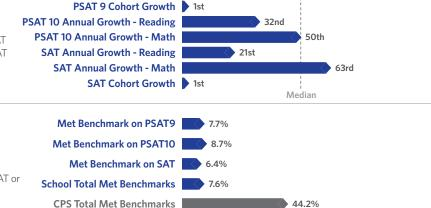
This school is in Intensive Support, based on this and last year's SQRP ratings. This means that the district will continue to oversee this school's funding allocations and Continuous Improvement Work Plan (CIWP). More information is available at cps.edu/LSC

50th Percentile

Student Growth



Student Growth at this school was below average, which means that students' actual 2019 PSAT and SAT composite scores were lower than their expected PSAT and SAT composite scores.



Student Attainment

School Culture & Climate

FAR BELOW	
EXPECTATION	IS

WELL ORGANIZED

Student Attainment at this school was far below expectations, which means few students met college readiness benchmarks on their grade-appropriate PSAT or SAT assessment in Spring 2019.



Creative Schools



Certification not yet available; data from this school is still under review

https://www.5-essentials.org/cps/5e/2019/.

Supportive Schools



This school has developed an action plan to support social and emotional learning (SEL). Leaders and staff have assessed their school climate, and they are beginning to adopt best practices to support SEL for all students.

World Languages

Languages offered at this school: Spanish



This school did not have students who earned the State Seal of Biliteracy in SY 18-19.

Early College and Career Programs

Early College and Career Programs allow students to earn college credit or career credentials while still in high school.



Healthy Schools



Students learn better at healthy schools! This school is working towards achieving Healthy CPS. Schools must earn 90% of all criteria to become Healthy CPS. Learn more by visiting www.cps.edu/ healthycps.

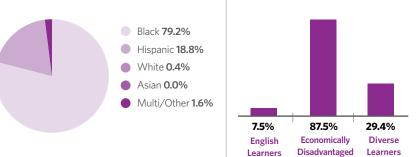
School Stats

School Type: District - Traditional

Enrollment: 255

ADA Accessibility Level: Usable

Demographics



Grades Served: 9-12

Neighborhood Map



Parent Survey

School Community NOT ENOUGH DATA

Parent-Teacher Partnership NOT ENOUGH DATA

> **Quality of Facilities** NOT ENOUGH DATA

Response Rate: < 25%

SQRP ratings based on their performance in the 2018-19 school year. An interactive version of this map, the School Locator, is available at cps.edu/schools.

LEVEL 1 LEVEL 2+ LEVEL 2 LEVEL 3 NOT ENOUGH DATA

Attendance



Freshmen On Track The percent of freshmen who earned five or more credits without failing more than one semester core class 0.7%



School Connectedness

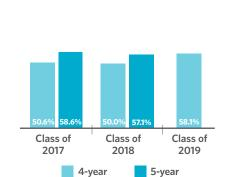
Students' reported sense of membership in the school community on the 5Essentials survey



Suspension Practices

The percent of students who received one or more out-of-school suspensions





Graduation Rate

College Enrollment of Graduates



Early College and Career Credential Attainment

23.6%	67.2%
2018	2019

One-Year Dropout Rate



2019

Teachers Teachers that are National Board 0.0% Certified Teachers that are returning from 82.6% last year 93.9%

Teacher attendance

2018