

Michele Clark Academic Prep Magnet High School

5101 W Harrison St Chicago, IL 60644 (773)534-6250 • https://micheleclark.org • @ChiPubSchools



School Quality Rating

This school received a Level 2 rating based on the CPS School Quality Rating Policy (SQRP). More information about what this rating means and how it is calculated is available at cps.edu/sqrp.

Accountability Status: Provisional Support

This school is in Provisional Support, based on this and last year's SQRP ratings. This means that the district may oversee this school's curriculum, student services, staff development, or budget. More information is available at cps.edu/ ISC


50th Percentile

44.2%

Student Growth



Student Growth at this school was below average, which means that students' actual 2019 PSAT and SAT composite scores were lower than their expected PSAT and SAT composite scores.



8.4%

School Total Met Benchmarks

CPS Total Met Benchmarks

Student Attainment

School Culture & Climate

FAR BELOW
EXPECTATIONS

WELL ORGANIZED

Student Attainment at this school was far below expectations, which means few students met college readiness benchmarks on their grade-appropriate PSAT or SAT assessment in Spring 2019.



Creative Schools



Certification not yet available; data from this school is still under review

https://www.5-essentials.org/cps/5e/2019/.

Supportive Schools



This school has put in place systems and structures to support social and emotional learning (SEL). This may include SEL action plans, ongoing training for teachers and staff, partnerships with community organizations, time for SEL in the master schedule, and/or targeted and intensive SEL services.

World Languages

Languages offered at this school: Spanish



This school did not have students who earned the State Seal of Biliteracy in SY 18-19.

Early College and Career Programs

Early College and Career Programs allow students to earn college credit or career credentials while still in high school.



Healthy Schools



Students learn better at healthy schools! This school is working towards achieving Healthy CPS. Schools must earn 90% of all criteria to become Healthy CPS. Learn more by visiting www.cps.edu/ healthycps.

2019 School Progress Report

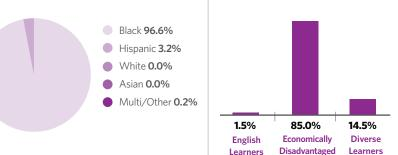
School Stats

School Type: District - Traditional

Enrollment: 525

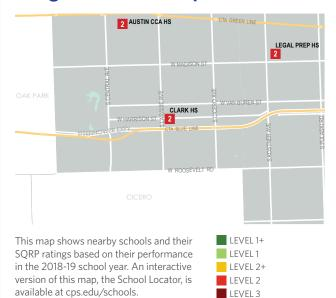
ADA Accessibility Level: Usable

Demographics

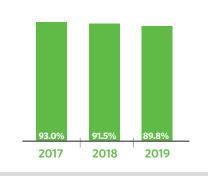


Grades Served: 9-12

Neighborhood Map



Attendance



Freshmen On Track The percent of freshmen who earned five or more credits without failing more than

one semester core class

89.8%	91.0%
2018	2019

School Connectedness Students' reported sense of membership in the

school community on the 5Essentials survey

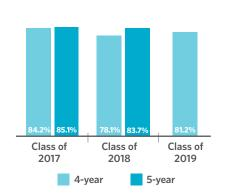


Suspension Practices

The percent of students who received one or more out-of-school suspensions



Graduation Rate



College Enrollment of Graduates

 78.7%
 51.5%

 2018
 2019

Early College and Career Credential Attainment

39.2%	30.9%
2018	2019

One-Year Dropout Rate

0.8% 0.2% 2018 2019

Parent Survey

NOT ENOUGH DATA

