

# 2019 School Progress Report

## Edwin G. Foreman College and Career Academy

3235 N Leclaire Ave Chicago, IL 60641

(773)534-3400 • http://www.foremancca.org • @ChiPubSchools



#### **School Quality Rating**

This school received a Level 2 rating based on the CPS School Quality Rating Policy (SQRP). More information about what this rating means and how it is calculated is available at cps.edu/sqrp.

### **Accountability Status: Intensive Support**

This school is in Intensive Support, based on this and last year's SQRP ratings. This means that the district will continue to oversee this school's funding allocations and Continuous Improvement Work Plan (CIWP). More information is available at cps.edu/LSC

## **Student Growth**



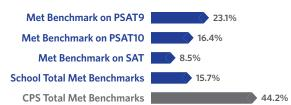
Student Growth at this school was average, which means that students' actual 2019 PSAT and SAT composite scores were close to their expected PSAT and SAT composite scores.



## **Student Attainment**



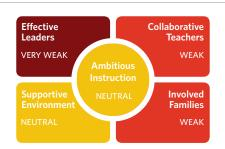
Student Attainment at this school was far below expectations, which means few students met college readiness benchmarks on their grade-appropriate PSAT or SAT assessment in Spring 2019.



## School Culture & Climate



This school is "Not Yet Organized for Improvement" which means there are several weaknesses with the school's culture and climate, suggesting that the school is not set up for success. Results are based on student and teacher responses to the My Voice, My School 5Essentials survey. For more information on this survey and additional measures of school culture and climate visit https://www.5-essentials.org/cps/5e/2019/.



**Teacher Participation Rate:** 

58.5%

**Student Participation Rate:** 

56.2%

## **Creative Schools**



Certification not yet available; data from this school is still under review

## **Supportive Schools**



This school has not submitted an action plan to support school climate and social & emotional learning (SEL).

## **World Languages**



Languages offered at this school: Spanish

This school had students who earned the State Seal of Biliteracy in SY 18-19.

## **Early College and Career Programs**

Early College and Career Programs allow students to earn college credit or career credentials while still in high school.











## **Healthy Schools**



Students learn better at healthy schools! This school is working towards achieving Healthy CPS. Schools must earn 90% of all criteria to become Healthy CPS. Learn more by visiting www.cps.edu/healthycps.

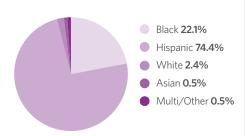
## **School Stats**

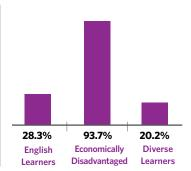
**School Type:** District - Traditional

**Enrollment:** 759 **Grades Served:** 9-12

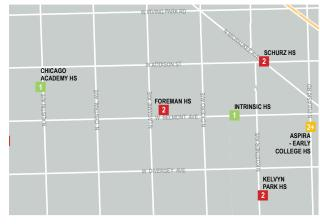
ADA Accessibility Level: Usable

## **Demographics**





## **Neighborhood Map**



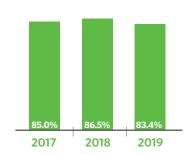
This map shows nearby schools and their SQRP ratings based on their performance in the 2018-19 school year. An interactive version of this map, the School Locator, is available at cps.edu/schools.

LEVEL 2+
LEVEL 2
LEVEL 3
NOT ENOUGH DATA

LEVEL 1+

LEVEL 1

#### **Attendance**



#### Freshmen On Track

The percent of freshmen who earned five or more credits without failing more than one semester core class

87.2%

81.7%

2018

2019

#### **School Connectedness**

Students' reported sense of membership in the school community on the 5Essentials survey



WEAK

2018

2019

#### **Suspension Practices**

The percent of students who received one or more out-of-school suspensions



14.7%

#### **Graduation Rate**



## College Enrollment of Graduates

54.6%

58.1%

2018

2019

# Early College and Career Credential Attainment

32.2%

42.6%

2019

2018

### **One-Year Dropout Rate**

4.6%

5.4%

2018

2019

## **Parent Survey**

#### **School Community**

NOT ENOUGH DATA

#### **Parent-Teacher Partnership**

NOT ENOUGH DATA

#### **Quality of Facilities**

NOT ENOUGH DATA

Response Rate: < 25%

#### **Teachers**

1.8%

Teachers that are National Board Certified

80.4%

Teachers that are returning from last year

93.6%

Teacher attendance

