

2019 School Progress Report

Walter Payton College Preparatory High School

1034 N Wells St Chicago, IL 60610 (773)534-0034 • https://wpcp.org • @ChiPubSchools



Level 1+ Level 1

Level 2+ Level 2

Level 3

Not Enough Data

School Quality Rating

This school received a Level 1+ rating based on the CPS School Quality Rating Policy (SQRP). More information about what this rating means and how it is calculated is available at cps.edu/sqrp.

Accountability Status: Good Standing

This school is in Good Standing, based on this and last year's SQRP ratings. This means that the Local School Council (LSC) will oversee this school's funding allocations and Continuous Improvement Work Plan (CIWP). More information is available at cps.edu/LSC

50th Percentile

50th

50th

37th

40th

Median

Student Growth



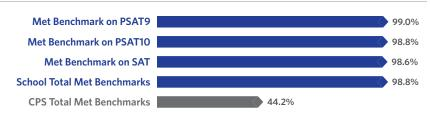
Student Growth at this school was average, which means that students' actual 2019 PSAT and SAT composite scores were close to their expected PSAT and SAT composite scores.



Student Attainment



Student Attainment at this school was far above expectations, which means nearly all students met college readiness benchmarks on their grade-appropriate PSAT or SAT assessment in Spring 2019.



Early College and Career Programs

Early College and Career Programs allow students to earn college credit or

School Culture & Climate



This school is "Well-Organized for Improvement" which means that the school has a very strong culture and climate, suggesting the school is set up for success. Results are based on student and teacher responses to the My Voice, My School 5Essentials survey. For more information on this survey and additional measures of school culture and climate, visit https://www.5-essentials.org/cps/5e/2019/.



career credentials while still in high school.

Teacher Participation Rate: 65.4%

Student Participation Rate:

73.5%

Creative Schools



Certification not yet available; data from this school is still under review

Supportive Schools



This school has not submitted an action plan to support school climate and social & emotional learning (SEL).

Healthy Schools



Students learn better at healthy schools! This school is working towards achieving Healthy CPS. Schools must earn 90% of all criteria to become Healthy CPS. Learn more by visiting www.cps.edu/

World Languages



Languages offered at this school: American Sign Language, French, Latin, Mandarin, Spanish

This school had students who earned the State Seal of Biliteracy in SY 18-19

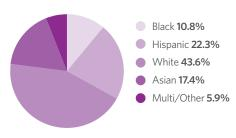
School Stats

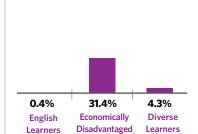
School Type: District - Traditional

Enrollment: 1,153 **Grades Served:** 9-12

ADA Accessibility Level: Usable

Demographics





Graduation Rate

Class of

2018

College Enrollment of

Graduates

Early College and Career

Credential Attainment

Neighborhood Map



This map shows nearby schools and their SQRP ratings based on their performance in the 2018-19 school year. An interactive version of this map, the School Locator, is available at cps.edu/schools.

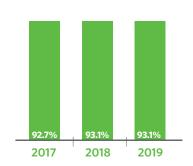
LEVEL 1+

LEVEL 1 LEVEL 2+

LEVEL 2

NOT ENOUGH DATA

Attendance



Freshmen On Track

The percent of freshmen who earned five or more credits without failing more than one semester core class

98.8%

99.7%

2018

2019

9.7%

92.3%

4-year

Class of

2017

92.2%

5-year

Class of

2019

2018

2019

98.6%

2019

School Connectedness

Students' reported sense of membership in the school community on the 5Essentials survey



VERY STRONG

2018

2019

Suspension Practices

The percent of students who received one or more out-of-school suspensions



0.9%

2019

One-Year Dropout Rate



2018

0.2%

2018

2019

Parent Survey

School Community

STRONG

Parent-Teacher Partnership

WEAK

Quality of Facilities

VERY STRONG

Response Rate: 30%

Teachers

22.8%

Teachers that are National Board Certified

92.0%

Teachers that are returning from last year

94.8%

Teacher attendance



