

2019 School Progress Report

Paul Laurence Dunbar Career Academy High School

3000 S King Dr Chicago, IL 60616 (773)534-9000 • https://dvca-cps.org • @ChiPubSchools

Level 1+ Level 2 Level 2 Level 3 Not Enough Data

School Quality Rating

This school received a Level 2 rating based on the CPS School Quality Rating Policy (SQRP). More information about what this rating means and how it is calculated is available at cps.edu/sqrp.

Accountability Status: Intensive Support

This school is in Intensive Support, based on this and last year's SQRP ratings. This means that the district will continue to oversee this school's funding allocations and Continuous Improvement Work Plan (CIWP). More information is available at cps.edu/LSC

Student Growth



Student Growth at this school was below average, which means that students' actual 2019 PSAT and SAT composite scores were lower than their expected PSAT and SAT composite scores.



Student Attainment



Student Attainment at this school was far below expectations, which means few students met college readiness benchmarks on their grade-appropriate PSAT or SAT assessment in Spring 2019.



CPS Total Met Benchmarks

School Culture & Climate



This school is "Well-Organized for Improvement" which means that the school has a very strong culture and climate, suggesting the school is set up for success. Results are based on student and teacher responses to the My Voice, My School 5Essentials survey. For more information on this survey and additional measures of school culture and climate, visit https://www.5-essentials.org/cps/5e/2019/.



Teacher Participation Rate: 88.6%

Student Participation Rate:

89.4%

Creative Schools



Certification not yet available; data from this school is still under review

Supportive Schools



This school has developed an action plan to support social and emotional learning (SEL). Leaders and staff have assessed their school climate, and they are beginning to adopt best practices to support SEL for all students.

World Languages



Languages offered at this school: Spanish

This school did not have students who earned the State Seal of Biliteracy in SY 18-19.

Early College and Career Programs

Early College and Career Programs allow students to earn college credit or career credentials while still in high school.











Healthy Schools



Students learn better at healthy schools! This school is working towards achieving Healthy CPS. Schools must earn 90% of all criteria to become Healthy CPS. Learn more by visiting www.cps.edu/healthycps.

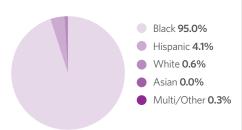
School Stats

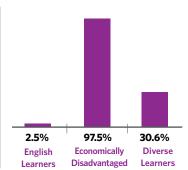
School Type: District - Traditional

Grades Served: 9-12 Enrollment: 320

ADA Accessibility Level: Usable

Demographics





Neighborhood Map



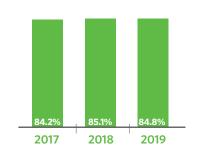
This map shows nearby schools and their SQRP ratings based on their performance in the 2018-19 school year. An interactive version of this map, the School Locator, is available at cps.edu/schools.

LEVEL 1+ LEVEL 1 LEVEL 2+

LEVEL 2 LEVEL 3

NOT ENOUGH DATA

Attendance



Freshmen On Track

The percent of freshmen who earned five or more credits without failing more than one semester core class

2019

2018

School Connectedness

Students' reported sense of membership in the school community on the 5Essentials survey



NEUTRAL

2018

2019

Suspension Practices

The percent of students who received one or more out-of-school suspensions



2019

Graduation Rate



College Enrollment of Graduates

2018

2019

Early College and Career Credential Attainment

57.9%

2018

2019

One-Year Dropout Rate

3.4%

3.3%

2018

2019

Parent Survey

NEUTRAL

NEUTRAL

Quality of Facilities

STRONG

Response Rate: 26%

Teachers

4.3%

Teachers that are National Board Certified

61.3%

Teachers that are returning from last year

93.8%

Teacher attendance



