

2019 School Progress Report

Noble - Rauner College Prep

1337 W Ohio St Chicago, IL 60642

(312)226-5345 • https://nobleschools.org/rauner • @ChiPubSchools

Level 1+ Level 1 Level 2+

Not Enough Data

School Quality Rating

This school received a Level 1+ rating based on the CPS School Quality Rating Policy (SQRP). More information about what this rating means and how it is calculated is available at cps.edu/sqrp.

Accountability Status: Not Applicable

This school does not receive an official accountability status because its performance measures are determined by its contract with the Chicago Board of Education.

Student Growth

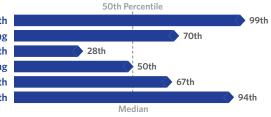


Level 2

Level 3

Student Growth at this school was above average, which means that students' actual 2019 PSAT and SAT composite scores were higher than their expected PSAT and SAT composite scores.

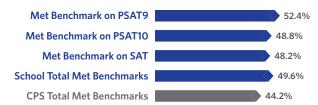




Student Attainment



Student Attainment at this school met expectations, which means around half of students met college readiness benchmarks on their grade-appropriate PSAT or SAT assessment in Spring 2019.



School Culture & Climate



This school is "Well-Organized for Improvement" which means that the school has a very strong culture and climate, suggesting the school is set up for success. Results are based on student and teacher responses to the My Voice, My School 5Essentials survey. For more information on this survey and additional measures of school culture and climate, visit https://www.5-essentials.org/cps/5e/2019/.



Teacher Participation Rate: 68.2%

Student Participation Rate:

90.4%

Creative Schools



Certification not yet available; data from this school is still under review

Supportive Schools



This school has not submitted an action plan to support school climate and social & emotional learning (SEL).

World Languages



Languages offered at this school: This school is not offering World Language courses as of SY 18-19.

This school had students who earned the State Seal of Biliteracy in SY 18-19.

Early College and Career Programs

Early College and Career Programs allow students to earn college credit or career credentials while still in high school.











Healthy Schools



Students learn better at healthy schools! This charter school opted not to participate in the Healthy CPS Initiative and does not receive a rating from the District. Charter schools are still required to follow non-instructional health related policies.

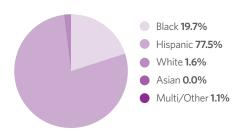
School Stats

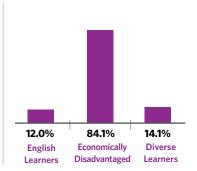
School Type: Charter - Traditional

Grades Served: 9-12 Enrollment: 618

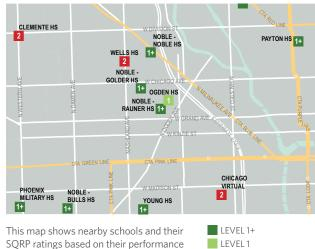
ADA Accessibility Level: Unknown

Demographics





Neighborhood Map

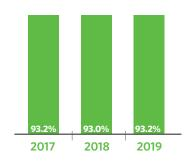


SQRP ratings based on their performance in the 2018-19 school year. An interactive version of this map, the School Locator, is available at cps.edu/schools.

LEVEL 2 LEVEL 3 NOT ENOUGH DATA

LEVEL 2+

Attendance



Freshmen On Track

The percent of freshmen who earned five or more credits without failing more than one semester core class



2018

2019

School Connectedness

Students' reported sense of membership in the school community on the 5Essentials survey





2018

2019

Suspension Practices

The percent of students who received one or more out-of-school suspensions



2019

Graduation Rate



College Enrollment of Graduates

80.6%

2018

2019

Early College and Career Credential Attainment

44.6%

2018

2019

One-Year Dropout Rate

1.1%

2018

2019

Parent Survey

School Community

NOT ENOUGH DATA

Parent-Teacher Partnership

NOT ENOUGH DATA

Quality of Facilities

NOT ENOUGH DATA

Response Rate: < 25%

Teachers

N/A

Teachers that are National Board Certified

N/A

Teachers that are returning from last year

N/A

Teacher attendance





