

# 2019 School Progress Report

# **CICS** - Ralph Ellison

1817 W 80th St Chicago, IL 60620 (773)478-4434 • https://cicsellison.org • @ChiPubSchools



#### School Quality Rating

This school received a Level 2 rating based on the CPS School Quality Rating Policy (SQRP). More information about what this rating means and how it is calculated is available at cps.edu/sqrp.

#### Accountability Status: Not Applicable

This school does not receive an official accountability status because its performance measures are determined by its contract with the Chicago Board of Education.

50th Percentile

68th

# Student Growth



Student Growth at this school was below average, which means that students' actual 2019 PSAT and SAT composite scores were lower than their expected PSAT and SAT composite scores.

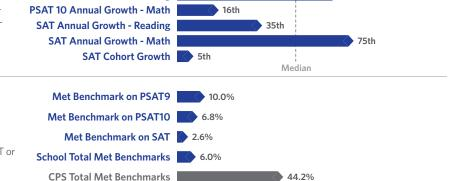


PSAT 9 Cohort Growth

# **Student Attainment**

FAR BELOW EXPECTATIONS

Student Attainment at this school was far below expectations, which means few students met college readiness benchmarks on their grade-appropriate PSAT or SAT assessment in Spring 2019.



6th

# School Culture & Climate



This school is "Not Yet Organized for Improvement" which means there are several weaknesses with the school's culture and climate, suggesting that the school is not set up for success. Results are based on student and teacher responses to the My Voice, My School 5Essentials survey. For more information on this survey and additional measures of school culture and climate visit https://www.5-essentials.org/cps/5e/2019/.



# Creative Schools



Certification not yet available; data from this school is still under review

# **Supportive Schools**



This school has not submitted an action plan to support school climate and social & emotional learning (SEL).

#### **World Languages**



Languages offered at this school: This school is not offering World Language courses as of SY 18-19.

This school did not have students who earned the State Seal of Biliteracy in SY 18-19.

# Early College and Career Programs

Early College and Career Programs allow students to earn college credit or career credentials while still in high school.



# **Healthy Schools**



Students learn better at healthy schools! This charter school opted not to participate in the Healthy CPS Initiative and does not receive a rating from the District. Charter schools are still required to follow non-instructional health related policies.

#### 2019 School Progress Report


# **School Stats**

School Type: Charter - Traditional

Enrollment: 349

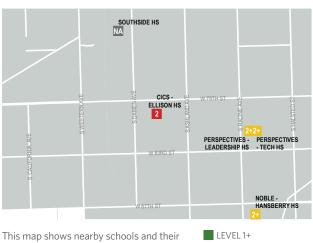
ADA Accessibility Level: Unknown

## Demographics



Grades Served: 9-12

#### **Neighborhood Map**



**Parent Survey** 

School Community

Parent-Teacher Partnership

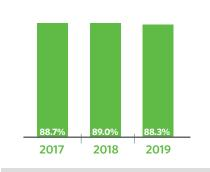
Quality of Facilities

Response Rate: < 25%

SQRP ratings based on their performance in the 2018-19 school year. An interactive version of this map, the School Locator, is available at cps.edu/schools.



Attendance



#### **Freshmen On Track** The percent of freshmen who earned five or more credits without failing more than one semester core class



#### School Connectedness Students' reported sense of membership in the

school community on the 5Essentials survey



#### Suspension Practices

The percent of students who received one or more out-of-school suspensions



# 64.1% 68.5% 74.3% 79.6% 75.2% Class of Class of Class of 2017 2018 2019 4-year 5-year

**Graduation Rate** 

College Enrollment of Graduates

 68.7%
 65.3%

 2018
 2019

#### Early College and Career Credential Attainment



### One-Year Dropout Rate



# N/A Teachers that are National Board Certified N/A Teachers that are returning from last year