

2019 School Progress Report

William E Dever Elementary School

3436 N Osceola Ave Chicago, IL 60634 (773)534-3090 • http://dever.cps.edu/ • @ChiPubSchools

Level 1+
Level 1
Level 2+
Level 2
Level 3
Not Enough Data

School Quality Rating

This school received a Level 1 rating based on the CPS School Quality Rating Policy (SQRP). More information about what this rating means and how it is calculated is available at cps.edu/sqrp.

Accountability Status: Good Standing

This school is in Good Standing, based on this and last year's SQRP ratings. This means that the Local School Council (LSC) will oversee this school's funding allocations and Continuous Improvement Work Plan (CIWP). More information is available at cps.edu/LSC

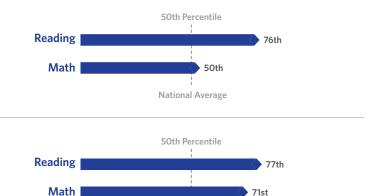
Student Growth



Student Growth at this school was above average, which means the change in NWEA test scores between Spring 2018 and Spring 2019 was greater at this school than at other schools nationally with the same pretest score.

Student Attainment

ABOVE AVERAGE Student Attainment at this school was above average, which means NWEA test scores in Spring 2019 were higher than the national average score



National Average

School Culture & Climate



This school is "Well-Organized for Improvement" which means that the school has a very strong culture and climate, suggesting the school is set up for success. Results are based on student and teacher responses to the My Voice, My School 5Essentials survey. For more information on this survey and additional measures of school culture and climate, visit https://www.5-essentials.org/cps/5e/2019/.



Early Education Award



This school's preschool program has earned a Gold Circle of Quality award from the statewide quality rating system, meeting and exceeding the highest quality of standards for early learning programs. For more information, visit excelerateillinois.com.

Creative Schools



Certification not yet available; data from this school is still under review.

Healthy Schools



Students learn better at healthy schools! This school is working towards achieving Healthy CPS. Schools must earn 90% of all criteria to become Healthy CPS. Learn more by visiting www.cps.edu/ healthycps.

Supportive Schools



This school has put in place systems and structures to support social and emotional learning (SEL). This may include SEL action plans, ongoing training for teachers and staff, partnerships with community organizations, time for SEL in the master schedule, and/or targeted and intensive SEL services.

2019 School Progress Report

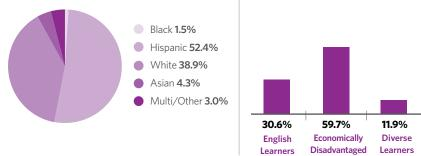
School Stats

School Type: District - Traditional

Enrollment: 741

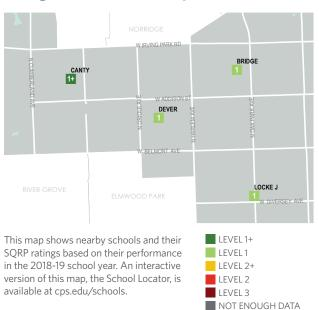
ADA Accessibility Level: First Floor Usable

Demographics

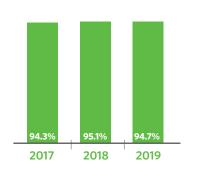


Grades Served: PK-8

Neighborhood Map



Attendance

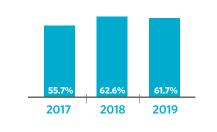


School ConnectednessStudents' reported sense of membership
in the school community on the
SEssentials surveyWEAK
20182018ClassDistClassDistStudents' perception of rigor in
the classroom



Grades 3-8 On Track

The percent of students in grades 3-8 who have an attendance rate of 95% or greater and earned a C or higher in reading and math



English Learners The percent of students meeting annual growth targets N/A 2018 2019

Suspension Practices The percent of students who received one or more out-of-school suspensions



Parent Survey

