

Acero Charter Schools - Officer Donald J. Marquez

2916 W 47th St Chicago, IL 60632 (773)321-2200 • http://dm.aceroschools.org • @ChiPubSchools

Level 1+
Level 1
Level 2+
Level 2
Level 3
Not Enough Data

School Quality Rating

This school received a Level 1+ rating based on the CPS School Quality Rating Policy (SQRP). More information about what this rating means and how it is calculated is available at cps.edu/sqrp.

Accountability Status: Not Applicable

This school does not receive an official accountability status because its performance measures are determined by its contract with the Chicago Board of Education.

Student Growth

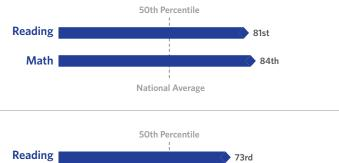


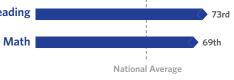
Student Growth at this school was above average, which means the change in NWEA test scores between Spring 2018 and Spring 2019 was greater at this school than at other schools nationally with the same pretest score.

Student Attainment



Student Attainment at this school was above average, which means NWEA test scores in Spring 2019 were higher than the national average score





School Culture & Climate



This school is "Well-Organized for Improvement" which means that the school has a very strong culture and climate, suggesting the school is set up for success. Results are based on student and teacher responses to the My Voice, My School 5Essentials survey. For more information on this survey and additional measures of school culture and climate, visit https://www.5-essentials.org/cps/5e/2019/.



Early Education Award

This school does not have a preschool program.

Healthy Schools



Students learn better at healthy schools! This charter school opted not to participate in the Healthy CPS Initiative and does not receive a rating from the District. Charter schools are still required to follow non-instructional health related policies.

Supportive Schools



This school has developed an action plan to support social and emotional learning (SEL). Leaders and staff have assessed their school climate, and they are beginning to adopt best practices to support SEL for all students.

Creative Schools



Certification not yet available; data from this school is still under review.

2019 School Progress Report

School Stats

School Type: Charter - Traditional

Enrollment: 570

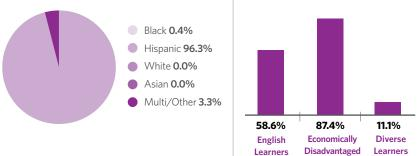
Grades Served: K-8

ADA Accessibility Level: Unknown

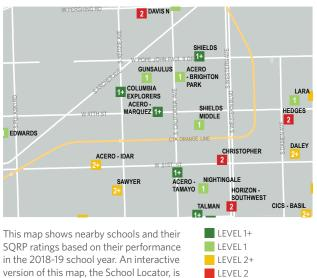
Demographics

2018

2019



Neighborhood Map



LEVEL 3

NOT ENOUGH DATA

version of this map, the School Locator, is available at cps.edu/schools.

Attendance Grades 3-8 On Track **Parent Survey** The percent of students in grades 3-8 who have an attendance rate of 95% or greater and earned a C or higher in reading and math School Community NOT ENOUGH DATA **Parent-Teacher Partnership** NOT ENOUGH DATA **Quality of Facilities** N/A N/A N/A NOT ENOUGH DATA 2017 2019 2017 2019 2018 2018 Response Rate: < 25% School Connectedness **English Learners** Students' reported sense of membership The percent of students meeting annual **Teachers** growth targets in the school community on the 5Essentials survey Teachers that are National Board N/A Certified <u>32.2%</u> **NEUTRAL** /ER 2019 2018 Teachers that are returning from N/A 2018 2019 last year **Suspension Practices Classroom Rigor** N/A Teacher attendance The percent of students who received one Students' perception of rigor in or more out-of-school suspensions the classroom N/A **NEUTRAL** N/A NEA

2019

2018