

2019 School Progress Report

Acero Charter Schools - PFC Omar E. Torres

4248 W 47th St Chicago, IL 60632 (773)579-3475 • http://ot.aceroschools.org • @ChiPubSchools

Level 1+
Level 1
Level 2+
Level 2
Level 3
Not Enough Data

School Quality Rating

This school received a Level 1 rating based on the CPS School Quality Rating Policy (SQRP). More information about what this rating means and how it is calculated is available at cps.edu/sqrp.

Accountability Status: Not Applicable

This school does not receive an official accountability status because its performance measures are determined by its contract with the Chicago Board of Education.

Student Growth



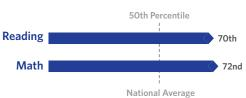
Student Growth at this school was average, which means the change in NWEA test scores between Spring 2018 and Spring 2019 was about the same at this school as at other schools nationally with the same pretest score.

Student Attainment



Student Attainment at this school was above average, which means NWEA test scores in Spring 2019 were higher than the national average score

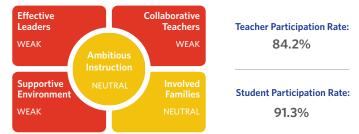




School Culture & Climate



This school is "Not Yet Organized for Improvement" which means there are several weaknesses with the school's culture and climate, suggesting that the school is not set up for success. Results are based on student and teacher responses to the My Voice, My School 5Essentials survey. For more information on this survey and additional measures of school culture and climate visit https://www.5-essentials.org/cps/5e/2019/.



Early Education Award

This school does not have a preschool program.

Healthy Schools



Students learn better at healthy schools! This charter school opted not to participate in the Healthy CPS Initiative and does not receive a rating from the District. Charter schools are still required to follow non-instructional health related policies.

Supportive Schools



This school has not submitted an action plan to support school climate and social & emotional learning (SEL).

Creative Schools



Certification not yet available; data from this school is still under review.

2019 School Progress Report

LEVEL 3

NOT ENOUGH DATA

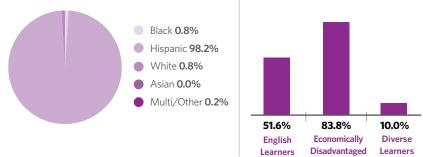
School Stats

School Type: Charter - Traditional

Enrollment: 610

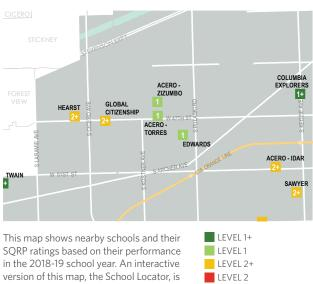
ADA Accessibility Level: Unknown

Demographics



Grades Served: K-8

Neighborhood Map



available at cps.edu/schools.

Attendance Grades 3-8 On Track **Parent Survey** The percent of students in grades 3-8 who have an attendance rate of 95% or greater and earned a C or higher in reading and math School Community NOT ENOUGH DATA **Parent-Teacher Partnership** NOT ENOUGH DATA **Quality of Facilities** N/A N/A N/A NOT ENOUGH DATA 2017 2019 2017 2019 2018 2018 Response Rate: < 25% School Connectedness **English Learners** Students' reported sense of membership The percent of students meeting annual **Teachers** growth targets in the school community on the 5Essentials survey Teachers that are National Board N/A Certified 26<u>.0%</u> **WEAK** NEUTRA 2019 2018 Teachers that are returning from N/A 2018 2019 last year **Suspension Practices Classroom Rigor** N/A Teacher attendance The percent of students who received one Students' perception of rigor in or more out-of-school suspensions the classroom N/A WEAK N/A NEUTRA

2019

2018

2019

2018