

# 2018 School Progress Report

#### **Peace & Education Coalition HS**

4946 S Paulina St Chicago, IL 60609 (773)535-9212 • https://pechspanthers.org/ • @ChiPubSchools

# Level 1+ Level 1 Level 2+

Not Enough Data

Level 2

Level 3

#### **School Quality Rating**

This school received a Level 1+ rating based on the CPS School Quality Rating Policy (SQRP). More information about what this rating means and how it is calculated is available at cps.edu/sqrp.

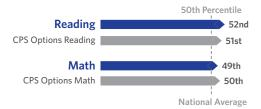
#### **Accountability Status: Good Standing**

This school is in Good Standing, based on this and last year's SQRP ratings. This means that the Local School Council (LSC) will oversee this school's funding allocations and Continuous Improvement Work Plan (CIWP). More information is available at cps.edu/LSC

#### **Student Growth**



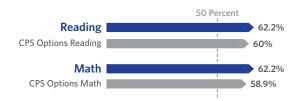
Student Growth measures the change in STAR test scores between two points in time: either fall to spring, winter to spring, or fall to winter depending on available test scores. The growth at this school is above average, which means the students at this school generally showed higher growth than students nationally with the same pretest scores.



# **Students Making Growth Targets**



Students Making Growth Targets is the percent of students who reached the 40th percentile growth on STAR. This school has a high number students reaching this level of growth.



#### **School Culture & Climate**



This school is "Well-Organized for Improvement" which means that the school has a very strong culture and climate, suggesting the school is set up for success. Results are based on student and teacher responses to the My Voice, My School 5Essentials survey. For more information on this survey and additional measures of school culture and climate, visit https://www.5-essentials.org/cps/5e/2018/.



Teacher Participation Rate: 95.5%

Student Participation Rate: 92%

# **Creative Schools**











This school is Excelling in the arts. It meets the goals and priorities outlined in the CPS Arts Education Plan, including Staffing & Instruction, Partnerships, Community & Culture, and Budget & Planning. To learn more, visit http://www.cpsarts.org/creative-schools-categories/.

# Early College and Career Programs Early College and Career Programs allow students to earn college credit or

Early College and Career Programs allow students to earn college credit or career credentials while still in high school.











This school has no Early College and Career Programs at this time.

# **Supportive Schools**



This school has developed an action plan to support social and emotional learning (SEL). Leaders and staff have assessed their school climate, and they are beginning to adopt best practices to support SEL for all students.

# **Healthy Schools**



Students learn better at healthy schools! This school is working towards achieving Healthy CPS. Schools must earn four badges to become Healthy CPS. Learn more by visiting www.cps.edu/healthycps.

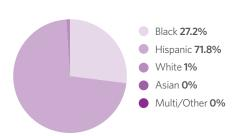
#### **School Stats**

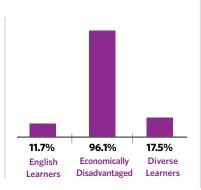
**School Type:** District - Options

**Grades Served: 10-12** Enrollment: 103

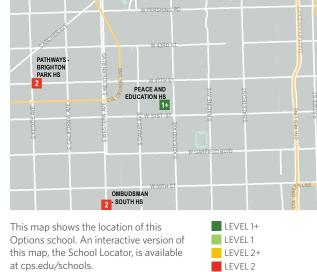
ADA Accessibility Level: Inaccessible

# **Demographics**



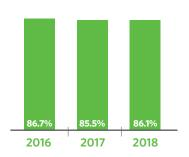


# **Neighborhood Map**



LEVEL 3 NOT ENOUGH DATA

#### **Attendance**



# **Growth in Attendance**

The percent of students with at least 90% attendance or have improved by at least 3 percentage points

**Suspension Practices** 

The percent of students who received one or more out-of-school suspensions





2017

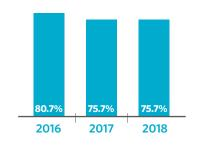
2018

### **One-Year Graduation Rate**



#### Stabilization Rate

The percent of students who remain enrolled. completed the program, graduated or transferred



#### **Students Passing All** of Their Classes



83.7%

2017

2018



### **Parent Survey**

STRONG

#### **Parent-Teacher Partnership**

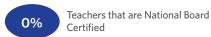
**VERY STRONG** 

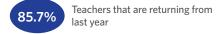
#### **Quality of Facilities**

VERY STRONG

Response Rate: 52%

#### **Teachers**





96.5% Teacher attendance





