

# 2018 School Progress Report

#### Camelot Excel - Southshore HS

7530 S South Shore Dr Chicago, IL 60649

(773)902-7800 • http://cameloteducation.org/our-schools/accelerate • @ChiPubSchools



#### **School Quality Rating**

This school received a Level 1 rating based on the CPS School Quality Rating Policy (SQRP). More information about what this rating means and how it is calculated is available at cps.edu/sqrp.

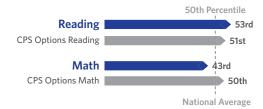
#### **Accountability Status: Good Standing**

This school is in Good Standing, based on this and last year's SQRP ratings. This means that the Local School Council (LSC) will oversee this school's funding allocations and Continuous Improvement Work Plan (CIWP). More information is available at cps.edu/LSC

#### **Student Growth**



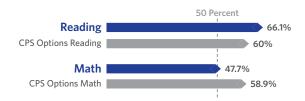
Student Growth measures the change in STAR test scores between two points in time: either fall to spring, winter to spring, or fall to winter depending on available test scores. The growth at this school is above average, which means the students at this school generally showed higher growth than students nationally with the same pretest scores.



# **Students Making Growth Targets**



Students Making Growth Targets is the percent of students who reached the 40th percentile growth on STAR. This school has a high number students reaching this level of growth.



### **School Culture & Climate**



This school does not have enough data for a report. This may be because not enough teachers and students responded or because there too few teachers or students in the school and thus we won't generate a report to protect their privacy. Results from the My Voice, My School 5Essentials surveys of students and teachers provide valuable information about a schools' culture and climate.



**Teacher Participation Rate:** 

55.6%

**Student Participation Rate:** 

36.5%

# **Creative Schools**











This school is Emerging in the arts. It rarely meets the goals and priorities outlined in the CPS Arts Education Plan including Staffing & Instruction, Partnerships, Community & Culture, and Budget & Planning. To learn more, visit http://www.cpsarts.org/creative-schools-categories/.

# **Supportive Schools**



This school has developed an action plan to support social and emotional learning (SEL). Leaders and staff have assessed their school climate, and they are beginning to adopt best practices to support SEL for all students.

# **Early College and Career Programs**

Early College and Career Programs allow students to earn college credit or career credentials while still in high school.











This school has no Early College and Career Programs at this time.

# **Healthy Schools**



Students learn better at healthy schools! This school is working towards achieving Healthy CPS. Schools must earn four badges to become Healthy CPS. Learn more by visiting www.cps.edu/healthycps.

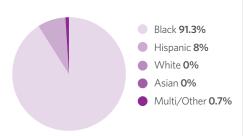
## **School Stats**

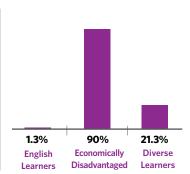
School Type: Contract - Options

**Enrollment:** 150 **Grades Served:** 9-12

ADA Accessibility Level: Usable

# **Demographics**





## **Neighborhood Map**



This map shows the location of this Options school. An interactive version of this map, the School Locator, is available at cps.edu/schools.

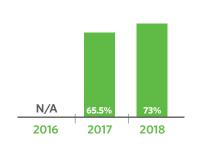
LEVEL 3

NOT ENOUGH DATA

LEVEL 2+

LEVEL 2

#### **Attendance**





The percent of students with at least 90% attendance or have improved by at least 3 percentage points





2017

2018

# **Suspension Practices**

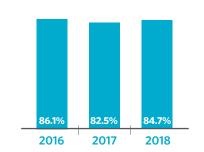
The percent of students who received one or more out-of-school suspensions





#### **Stabilization Rate**

The percent of students who remain enrolled, completed the program, graduated or transferred



# Students Passing All of Their Classes



97.9%

2017

2018

#### **One-Year Graduation Rate**



90%

2017

2018

### **Parent Survey**

#### **School Community**

NOT ENOUGH DATA

#### **Parent-Teacher Partnership**

NOT ENOUGH DATA

#### **Quality of Facilities**

NOT ENOUGH DATA

Response Rate: < 30%

#### **Teachers**



Teachers that are National Board Certified



Teachers that are returning from

N/A

Teacher attendance

