

2018 School Progress Report

YCCS-Jane Addams Alternative HS

1814 S Union Ave Chicago, IL 60616 (312)563-1748 • http://www.jahs.org • @ChiPubSchools

Level 1+ Level 1 Level 2+

Not Enough Data

School Quality Rating

This school received a Level 1+ rating based on the CPS School Quality Rating Policy (SQRP). More information about what this rating means and how it is calculated is available at cps.edu/sqrp.

Accountability Status: Not Applicable

This school does not receive an official accountability status because its performance measures are determined by its contract with the Chicago Board of Education.

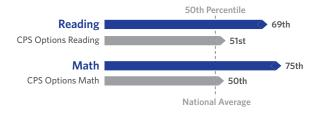
Student Growth



Level 2

Level 3

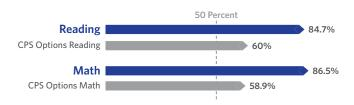
Student Growth measures the change in STAR test scores between two points in time: either fall to spring, winter to spring, or fall to winter depending on available test scores. The growth at this school is far above average, which means the students at this school generally showed much higher growth than students nationally with the same pretest scores.



Students Making Growth Targets



Students Making Growth Targets is the percent of students who reached the 40th percentile growth on STAR. This school has a very high number students reaching this level of growth.



School Culture & Climate



This school is "Well-Organized for Improvement" which means that the school has a very strong culture and climate, suggesting the school is set up for success. Results are based on student and teacher responses to the My Voice, My School 5Essentials survey. For more information on this survey and additional measures of school culture and climate, visit https://www.5-essentials.org/cps/5e/2018/.



Teacher Participation Rate: 99.9%

Student Participation Rate:

93.8%

Creative Schools











This school has an arts designation of Incomplete Data, and may or may not meet the goals and priorities of the CPS Arts Education Plan, but the school has insufficient data available to complete an assessment. To learn more, visit http://www.cpsarts.org/creative-schools-categories/.

Early College and Career ProgramsEarly College and Career Programs allow students to earn college credit or

Early College and Career Programs allow students to earn college credit or career credentials while still in high school.











This school has no Early College and Career Programs at this time.

Supportive Schools



This school has not submitted an action plan to support school climate and social & emotional learning (SEL).

Healthy Schools



Students learn better at healthy schools! This school is working towards achieving Healthy CPS. Schools must earn four badges to become Healthy CPS. Learn more by visiting www.cps.edu/healthycps.

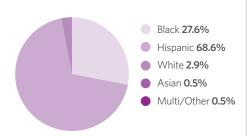
School Stats

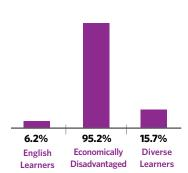
School Type: Charter - Options

Enrollment: 210 **Grades Served:** 9-12

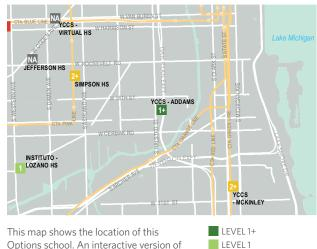
ADA Accessibility Level: Unknown

Demographics





Neighborhood Map

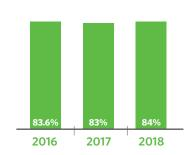


This map shows the location of this Options school. An interactive version of this map, the School Locator, is available at cps.edu/schools.

LEVEL 2
LEVEL 3
NOT ENOUGH DATA

LEVEL 2+

Attendance



Growth in Attendance

The percent of students with at least 90% attendance or have improved by at least 3 percentage points





2017

2018

Suspension Practices

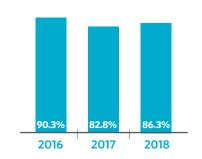
The percent of students who received one or more out-of-school suspensions





Stabilization Rate

The percent of students who remain enrolled, completed the program, graduated or transferred



Students Passing All of Their Classes



90.2%

2017

2018

One-Year Graduation Rate



94.2%

2017

2018

Parent Survey

School Community

VERY STRONG

Parent-Teacher Partnership

VERY STRONG

Quality of Facilities

STRONG

Response Rate: > 75%

Teachers



Teachers that are National Board Certified



Teachers that are returning from

N/A

Teacher attendance

