

2018 School Progress Report

Infinity Math Science and Technology High School

3120 S Kostner Ave Chicago, IL 60623 (773)535-4225 • http://imst.lvlhs.org • @ChiPubSchools

Level 1+ Level 1 Level 2+

Not Enough Data

Level 2

Level 3

School Quality Rating

This school received a Level 1+ rating based on the CPS School Quality Rating Policy (SQRP). More information about what this rating means and how it is calculated is available at cps.edu/sqrp.

Accountability Status: Good Standing

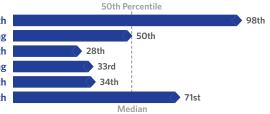
This school is in Good Standing, based on this and last year's SQRP ratings. This means that the Local School Council (LSC) will oversee this school's funding allocations and Continuous Improvement Work Plan (CIWP). More information is available at cps.edu/LSC

Student Growth



Student Growth at this school was average, which means that students' actual 2018 PSAT and SAT composite scores were close to their expected PSAT and SAT composite scores.

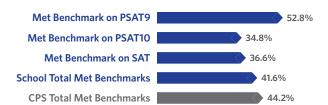




Student Attainment



Student Attainment at this school met expectations, which means around half of students met college readiness benchmarks on their grade-appropriate PSAT or SAT assessment in Spring 2018.



School Culture & Climate



This school is "Well-Organized for Improvement" which means that the school has a very strong culture and climate, suggesting the school is set up for success. Results are based on student and teacher responses to the My Voice, My School 5Essentials survey. For more information on this survey and additional measures of school culture and climate, visit https://www.5-essentials.org/cps/5e/2018/.



Teacher Participation Rate: 81.8%

Student Participation Rate:

88.7%

Creative Schools



This school is Excelling in the arts. It meets the goals and priorities outlined in the CPS Arts Education Plan, including Staffing & Instruction, Partnerships, Community & Culture, and Budget & Planning. To learn more, visit http://www.cpsarts.org/creative-schools-categories/.

Healthy Schools



CHRONIC UNSTRUCTION LEARNWELL SERVICES

HEALTHY CPS STATUS: NOT ACHIEVED

Students learn better at healthy schools! This school is working towards achieving Healthy CPS. Schools must earn four badges to become Healthy CPS. Learn more by visiting www.cps.edu/healthycps.

Early College and Career Programs

Early College and Career Programs allow students to earn college credit or career credentials while still in high school.











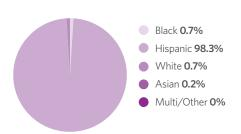
School Stats

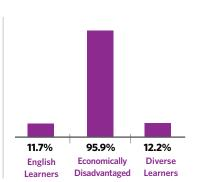
School Type: District - Traditional

Grades Served: 9-12 **Enrollment:** 418

ADA Accessibility Level: Unknown

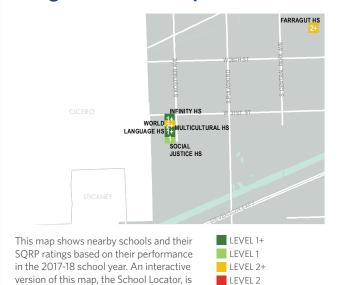
Demographics



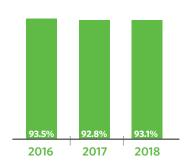


Neighborhood Map

available at cps.edu/schools.



Attendance



Freshmen On Track

The percent of freshmen who earned five or more credits without failing more than one semester core class

2017

2018

School Connectedness

Students' reported sense of membership in the school community on the 5Essentials survey



NEUTRAL

2017

2018

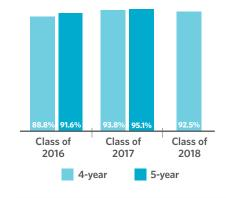
Suspension Practices

The percent of students who received one or more out-of-school suspensions



2018

Graduation Rate



College Enrollment of Graduates

2017

2018

Early College and Career Credential Attainment

55.8%

2017

2018

One-Year Dropout Rate

Parent Survey

LEVEL 3

NOT ENOUGH DATA

School Community

NOT ENOUGH DATA

Parent-Teacher Partnership

NOT ENOUGH DATA

Quality of Facilities

NOT ENOUGH DATA

Response Rate: < 30%

Teachers

8.8%

Teachers that are National Board Certified

93.1%

Teachers that are returning from last year

94.7%

Teacher attendance





0.7%

2018