

# 2018 School Progress Report

## **Phoenix Military Academy High School**

145 S Campbell Ave Chicago, IL 60612 (773)534-7275 • http://www.phoenixmilitary.org • @ChiPubSchools

# Level 1+ Level 1 Level 2+ Level 2

Not Enough Data

## **School Quality Rating**

This school received a Level 1+ rating based on the CPS School Quality Rating Policy (SQRP). More information about what this rating means and how it is calculated is available at cps.edu/sqrp.

## **Accountability Status: Good Standing**

This school is in Good Standing, based on this and last year's SQRP ratings. This means that the Local School Council (LSC) will oversee this school's funding allocations and Continuous Improvement Work Plan (CIWP). More information is available at cps.edu/LSC

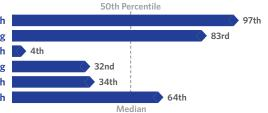
## **Student Growth**



Level 3

Student Growth at this school was average, which means that students' actual 2018 PSAT and SAT composite scores were close to their expected PSAT and SAT composite scores.

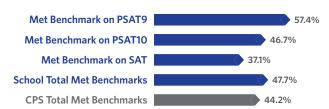




## **Student Attainment**



Student Attainment at this school met expectations, which means around half of students met college readiness benchmarks on their grade-appropriate PSAT or SAT assessment in Spring 2018.



## School Culture & Climate



This school is "Well-Organized for Improvement" which means that the school has a very strong culture and climate, suggesting the school is set up for success. Results are based on student and teacher responses to the My Voice, My School 5Essentials survey. For more information on this survey and additional measures of school culture and climate, visit https://www.5-essentials.org/cps/5e/2018/.



Teacher Participation Rate: 93.3%

Student Participation Rate: 85%

## **Creative Schools**



This school is Strong in the arts. It nearly meets the goals and priorities outlined in the CPS Arts Education Plan, including Staffing & Instruction, Partnerships, Community & Culture, and Budget & Planning. To learn more, visit http://www.cpsarts.org/creative-schools-categories/.

## **Supportive Schools**



This school has strong commitment and robust systems to support social and emotional learning (SEL). Documents, observations, and interviews demonstrate that SEL is a core part of students' experience and the learning environment meets CPS School Climate Standards.

## **Early College and Career Programs**

Early College and Career Programs allow students to earn college credit or career credentials while still in high school.











## **Healthy Schools**



Students learn better at healthy schools! This school is working towards achieving Healthy CPS. Schools must earn four badges to become Healthy CPS. Learn more by visiting www.cps.edu/healthycps.

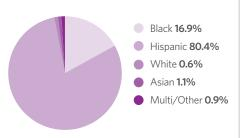
## **School Stats**

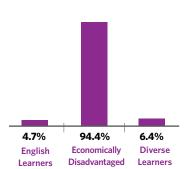
School Type: District - Traditional

**Enrollment:** 531 **Grades Served:** 9-12

ADA Accessibility Level: Usable

## **Demographics**





## **Neighborhood Map**



This map shows nearby schools and their SQRP ratings based on their performance in the 2017-18 school year. An interactive version of this map, the School Locator, is available at cps.edu/schools.

LEVEL 2

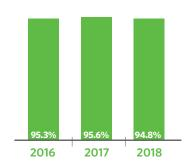
LEVEL 3

NOT ENOUGH DATA

LEVEL 1

LEVEL 2+

#### **Attendance**



## **Freshmen On Track**

The percent of freshmen who earned five or more credits without failing more than one semester core class

96.1%

96.7%

2017

2018

#### **School Connectedness**

Students' reported sense of membership in the school community on the 5Essentials survey



STRONG

2017

2018

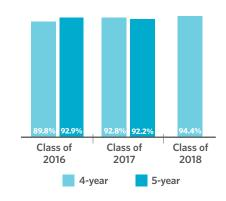
## **Suspension Practices**

The percent of students who received one or more out-of-school suspensions



2018

#### **Graduation Rate**



## College Enrollment of Graduates

64.6%

78.8%

2017

2018

# Early College and Career Credential Attainment

82.2%

93.5%

2017

2018

#### **One-Year Dropout Rate**

0.2%

0.4%

2017

2018

## **Parent Survey**

#### School Community

STRONG

#### **Parent-Teacher Partnership**

STRONG

#### **Quality of Facilities**

STRONG

Response Rate: 52%

#### **Teachers**

12.9%

Teachers that are National Board Certified

96.4%

Teachers that are returning from last year

95.4%

Teacher attendance

