

# William Howard Taft High School

6530 W Bryn Mawr Ave Chicago, IL 60631 (773)534-1000 • http://www.tafths.org • @ChiPubSchools

Level 1+
Level 1
Level 2+
Level 2
Level 3
Not Enough Data

#### **School Quality Rating**

This school received a Level 1 rating based on the CPS School Quality Rating Policy (SQRP). More information about what this rating means and how it is calculated is available at cps.edu/sqrp.

#### Accountability Status: Good Standing

This school is in Good Standing, based on this and last year's SQRP ratings. This means that the Local School Council (LSC) will oversee this school's funding allocations and Continuous Improvement Work Plan (CIWP). More information is available at cps.edu/LSC

28th

50th Percentile

50th

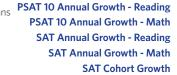
80th

75th

# **Student Growth**



Student Growth at this school was average, which means that students' actual 2018 PSAT and SAT composite scores were close to their expected PSAT and SAT composite scores.

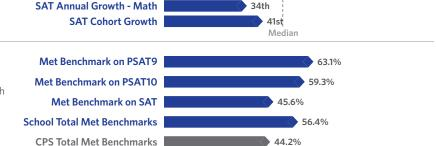


PSAT 9 Cohort Growth

# **Student Attainment**

E	XPECTATIONS

Student Attainment at this school met expectations, which means around half of students met college readiness benchmarks on their grade-appropriate PSAT or SAT assessment in Spring 2018.



### School Culture & Climate



This school is "Organized for Improvement" which means that the school has a strong culture and climate with only a few areas for improvement. Results are based on student and teacher responses to the My Voice, My School 5Essentials survey. For more information on this survey and additional measures of school culture and climate visit https://www.5-essentials.org/cps/5e/2018/.



### **Creative Schools**



This school is Excelling in the arts. It meets the goals and priorities outlined in the CPS Arts Education Plan, including Staffing & Instruction, Partnerships, Community & Culture, and Budget & Planning. To learn more, visit http:// www.cpsarts.org/creative-schools-categories/.

# **Supportive Schools**



This school has put in place systems and structures to support social and emotional learning (SEL). This may include SEL action plans, ongoing training for teachers and staff, partnerships with community organizations, time for SEL in the master schedule, and/ or targeted and intensive SEL services.

# Early College and Career Programs

Early College and Career Programs allow students to earn college credit or career credentials while still in high school.



# **Healthy Schools**



Students learn better at healthy schools! This school is working towards achieving Healthy CPS. Schools must earn four badges to become Healthy CPS. Learn more by visiting www.cps.edu/healthycps.

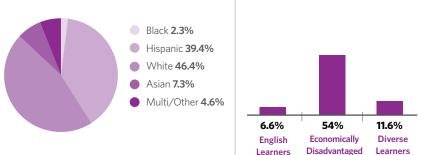
### **School Stats**

School Type: District - Traditional

Enrollment: 3372

ADA Accessibility Level: Usable

### Demographics



Grades Served: 7-12

### **Neighborhood Map**



SQRP ratings based on their performance in the 2017-18 school year. An interactive version of this map, the School Locator, is available at cps.edu/schools.



Attendance



#### **Freshmen On Track** The percent of freshmen who earned five or more credits without failing more than one semester core class



#### School Connectedness Students' reported sense of membership in the

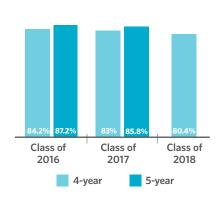


#### **Suspension Practices**





#### **Graduation Rate**



College Enrollment of Graduates

66.4%	78.5%
2017	2018

#### Early College and Career Credential Attainment

49.7%		53.5%	
2017		2018	
	_		

#### One-Year Dropout Rate



#### **Parent Survey**



Teacher attendance

94.8%