

2018 School Progress Report

Carl Schurz High School

3601 N Milwaukee Ave Chicago, IL 60641 (773)534-3420 • http://www.schurzhs.org • @ChiPubSchools

Level 1+ Level 2+ Level 2 Level 3 Not Enough Data

School Quality Rating

This school received a Level 2 rating based on the CPS School Quality Rating Policy (SQRP). More information about what this rating means and how it is calculated is available at cps.edu/sqrp.

Accountability Status: Provisional Support

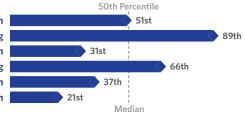
This school is in Provisional Support, based on this and last year's SQRP ratings. This means that the district may oversee this school's curriculum, student services, staff development, or budget. More information is available at cps.edu/LSC

Student Growth



Student Growth at this school was average, which means that students' actual 2018 PSAT and SAT composite scores were close to their expected PSAT and SAT composite scores.






Student Attainment



Student Attainment at this school was below expectations, which means some students met college readiness benchmarks on their grade-appropriate PSAT or SAT assessment in Spring 2018.



School Culture & Climate



This school is "Organized for Improvement" which means that the school has a strong culture and climate with only a few areas for improvement. Results are based on student and teacher responses to the My Voice, My School 5Essentials survey. For more information on this survey and additional measures of school culture and climate visit https://www.5-essentials.org/cps/5e/2018/.



career credentials while still in high school.

Early College and Career Programs

Early College and Career Programs allow students to earn college credit or

Teacher Participation Rate: 67.9%

Student Participation Rate: 77.9%

Creative Schools



This school is Excelling in the arts. It meets the goals and priorities outlined in the CPS Arts Education Plan, including Staffing & Instruction, Partnerships, Community & Culture, and Budget & Planning. To learn more, visit http://www.cpsarts.org/creative-schools-categories/.

Healthy Schools



Students learn better at healthy schools! This school is working towards achieving Healthy CPS. Schools must earn four badges to become Healthy CPS. Learn more by visiting www.cps.edu/healthycps.

Supportive Schools



This school has put in place systems and structures to support social and emotional learning (SEL). This may include SEL action plans, ongoing training for teachers and staff, partnerships with community organizations, time for SEL in the master schedule, and/or targeted and intensive SEL services.

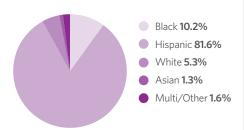
School Stats

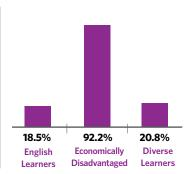
School Type: District - Traditional

Grades Served: 9-12 **Enrollment: 1739**

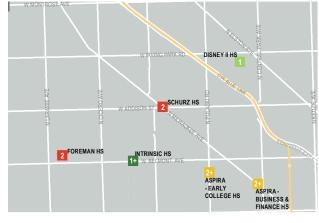
ADA Accessibility Level: Usable

Demographics





Neighborhood Map



This map shows nearby schools and their SQRP ratings based on their performance in the 2017-18 school year. An interactive version of this map, the School Locator, is available at cps.edu/schools.

LEVEL 2+ LEVEL 2

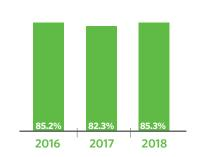
LEVEL 1+

LEVEL 1

LEVEL 3

NOT ENOUGH DATA

Attendance



Freshmen On Track

The percent of freshmen who earned five or more credits without failing more than one semester core class

2017

2018

School Connectedness

Students' reported sense of membership in the school community on the 5Essentials survey



WEAK

2017

2018

Suspension Practices

The percent of students who received one or more out-of-school suspensions



2018

Graduation Rate



College Enrollment of Graduates

2017

2018

Early College and Career Credential Attainment

34.3%

2017 2018

One-Year Dropout Rate

2017

4% 2018

Parent Survey

School Community

NOT ENOUGH DATA

Parent-Teacher Partnership

NOT ENOUGH DATA

Quality of Facilities

NOT ENOUGH DATA

Response Rate: < 30%

Teachers

6.3%

Teachers that are National Board Certified

90.4%

Teachers that are returning from last year

94.9%

Teacher attendance



