

2018 School Progress Report

Lake View High School

4015 N Ashland Ave Chicago, IL 60613 (773)534-5440 • http://www.lakeviewhs.com • @ChiPubSchools



School Quality Rating

This school received a Level 2+ rating based on the CPS School Quality Rating Policy (SQRP). More information about what this rating means and how it is calculated is available at cps.edu/sqrp.

Accountability Status: Good Standing

This school is in Good Standing, based on this and last year's SQRP ratings. This means that the Local School Council (LSC) will oversee this school's funding allocations and Continuous Improvement Work Plan (CIWP). More information is available at cps.edu/LSC

Student Growth



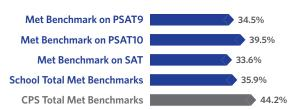
Student Growth at this school was average, which means that students' actual 2018 PSAT and SAT composite scores were close to their expected PSAT and SAT composite scores.



Student Attainment



Student Attainment at this school was below expectations, which means some students met college readiness benchmarks on their grade-appropriate PSAT or SAT assessment in Spring 2018.



School Culture & Climate



This school is "Partially Organized for Improvement" which means that the school's culture and climate has a few strengths, but also has several weaknesses. Results are based on student and teacher responses to the My Voice, My School 5Essentials survey. For more information on this survey and additional measures of school culture and climate visit https://www.5-essentials.org/cps/5e/2018/.



career credentials while still in high school.

Early College and Career Programs

Early College and Career Programs allow students to earn college credit or

Teacher Participation Rate: 76.8%

Student Participation Rate:

71.6%

Creative Schools



This school is Excelling in the arts. It meets the goals and priorities outlined in the CPS Arts Education Plan, including Staffing & Instruction, Partnerships, Community & Culture, and Budget & Planning. To learn more, visit http://www.cpsarts.org/creative-schools-categories/.

Healthy Schools



Students learn better at healthy schools! This school is working towards achieving Healthy CPS. Schools must earn four badges to become Healthy CPS. Learn more by visiting www.cps.edu/healthycps.

Supportive Schools



This school has put in place systems and structures to support social and emotional learning (SEL). This may include SEL action plans, ongoing training for teachers and staff, partnerships with community organizations, time for SEL in the master schedule, and/or targeted and intensive SEL services.

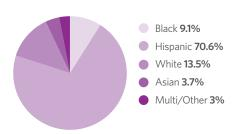
School Stats

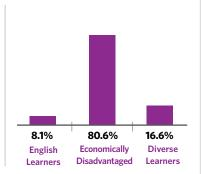
School Type: District - Traditional

Grades Served: 9-12 Enrollment: 1389

ADA Accessibility Level: Inaccessible

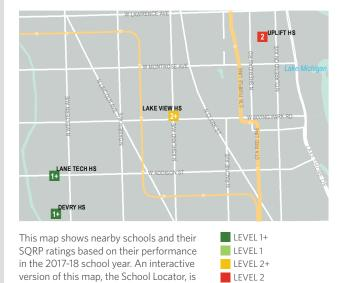
Demographics



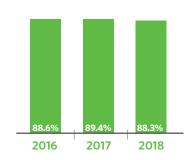


Neighborhood Map

available at cps.edu/schools.



Attendance



Freshmen On Track

The percent of freshmen who earned five or more credits without failing more than one semester core class





2017

2018

School Connectedness

Students' reported sense of membership in the school community on the 5Essentials survey





2017

2018

Suspension Practices

The percent of students who received one or more out-of-school suspensions



2018

Graduation Rate



College Enrollment of Graduates



2017

2018

Early College and Career Credential Attainment



43.5%

2017

2018

One-Year Dropout Rate



2017

2018

Parent Survey

LEVEL 2

LEVEL 3

NOT ENOUGH DATA

NEUTRAL

NEUTRAL

Quality of Facilities

WEAK

Response Rate: 33%

Teachers

12.5%

Teachers that are National Board Certified

85.2%

Teachers that are returning from last year

95.1%

Teacher attendance

