

# 2018 School Progress Report

#### Noble - Pritzker College Prep

4131 W Cortland St Chicago, IL 60639 (773)394-2848 • http://www.pritzkercollegeprep.org • @ChiPubSchools

Level 1+
Level 1
Level 2+
Level 2
Level 3
Not Enough Data

#### **School Quality Rating**

This school received a Level 1+ rating based on the CPS School Quality Rating Policy (SQRP). More information about what this rating means and how it is calculated is available at cps.edu/sqrp.

#### Accountability Status: Not Applicable

This school does not receive an official accountability status because its performance measures are determined by its contract with the Chicago Board of Education.

50th Percentile

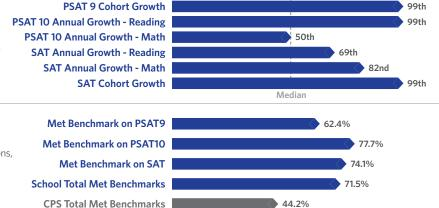
## **Student Growth**



Student Growth at this school was above average, which means that students' actual 2018 PSAT and SAT composite scores were higher than their expected PSAT and SAT composite scores.

## **Student Attainment**

ABOVE EXPECTATIONS Student Attainment at this school was above expectations, which means most students met college readiness benchmarks on their grade-appropriate PSAT or SAT assessment in Spring 2018.



### School Culture & Climate



This school is "Well-Organized for Improvement" which means that the school has a very strong culture and climate, suggesting the school is set up for success. Results are based on student and teacher responses to the My Voice, My School 5Essentials survey. For more information on this survey and additional measures of school culture and climate, visit https://www.5-essentials.org/cps/5e/2018/.



### **Creative Schools**



This school has an arts designation of Incomplete Data, and may or may not meet the goals and priorities of the CPS Arts Education Plan, but the school has insufficient data available to complete an assessment. To learn more, visit http://www.cpsarts.org/creative-schools-categories/.

## **Supportive Schools**



This school has not submitted an action plan to support school climate and social & emotional learning (SEL).

### **Early College and Career Programs**

Early College and Career Programs allow students to earn college credit or career credentials while still in high school.



## **Healthy Schools**



This school is not a participant of the Healthy CPS program. Learn more by visiting www. cps.edu/healthycps.

#### 2018 School Progress Report

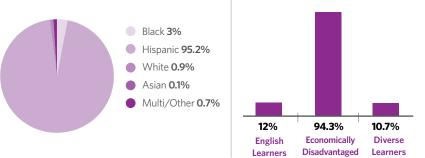
## **School Stats**

School Type: Charter - Traditional

Enrollment: 986

ADA Accessibility Level: Unknown

### **Demographics**



Grades Served: 9-12

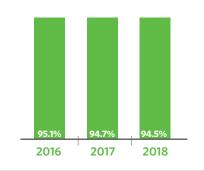
#### **Neighborhood Map**



SQRP ratings based on their performance in the 2017-18 school year. An interactive version of this map, the School Locator, is available at cps.edu/schools.

LEVEL 1 LEVEL 2+ LEVEL 2 LEVEL 3 NOT ENOUGH DATA

**Attendance** 





School Connectedness Students' reported sense of membership in the school community on the 5Essentials survey

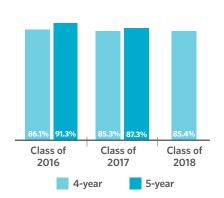


#### **Suspension Practices**

The percent of students who received one or more out-of-school suspensions



**Graduation Rate** 



**College Enrollment of** Graduates



#### **Early College and Career Credential Attainment**

<b>41.3%</b>	<b>49.8%</b>
2017	2018
One-Year D	ropout Rate

0.5% 2017 2018

## **Teachers** Teachers that are National Board N/A Certified Teachers that are returning from N/A last year

**Parent Survey** 

**School Community** NOT ENOUGH DATA

**Parent-Teacher Partnership** NOT ENOUGH DATA

> **Quality of Facilities** NOT ENOUGH DATA

Response Rate: < 30%

Teacher attendance

N/A