

Noble - Gary Comer College Prep

7131 S South Chicago Ave Chicago, IL 60619 (773)729-3969 • http://garycomercollegeprep.noblenetwork.org • @ChiPubSchools

Level 1+
Level 1
Level 2+
Level 2
Level 3
Not Enough Data

School Quality Rating

This school received a Level 1 rating based on the CPS School Quality Rating Policy (SQRP). More information about what this rating means and how it is calculated is available at cps.edu/sqrp.

Accountability Status: Not Applicable

This school does not receive an official accountability status because its performance measures are determined by its contract with the Chicago Board of Education.

50th Percentile

81st

98th

Student Growth



Student Growth at this school was above average, which means that students' actual 2018 PSAT and SAT composite scores were higher than their expected PSAT and SAT composite scores.

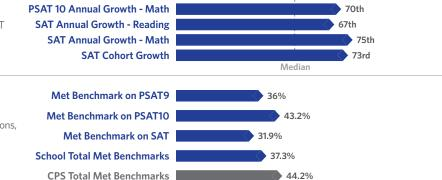
PSAT 10 Annual Growth - Reading

PSAT 9 Cohort Growth

Student Attainment



Student Attainment at this school was below expectations, which means some students met college readiness benchmarks on their grade-appropriate PSAT or SAT assessment in Spring 2018.



School Culture & Climate



This school is "Organized for Improvement" which means that the school has a strong culture and climate with only a few areas for improvement. Results are based on student and teacher responses to the My Voice, My School 5Essentials survey. For more information on this survey and additional measures of school culture and climate visit https://www.5essentials.org/cps/5e/2018/.



Creative Schools



This school has an arts designation of Incomplete Data, and may or may not meet the goals and priorities of the CPS Arts Education Plan, but the school has insufficient data available to complete an assessment. To learn more, visit http://www.cpsarts.org/creative-schools-categories/.

Supportive Schools



This school has not submitted an action plan to support school climate and social & emotional learning (SEL).

Early College and Career Programs

Early College and Career Programs allow students to earn college credit or career credentials while still in high school.



Healthy Schools



This school is not a participant of the Healthy CPS program. Learn more by visiting www. cps.edu/healthycps.

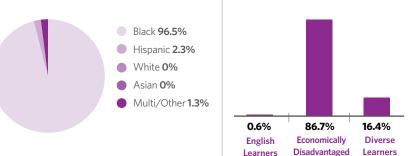
School Stats

School Type: Charter - Traditional

Enrollment: 1099

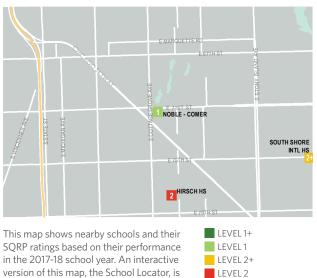
ADA Accessibility Level: Unknown

Demographics



Grades Served: 6-12

Neighborhood Map



in the 2017-18 school year. An interactive version of this map, the School Locator, is available at cps.edu/schools.

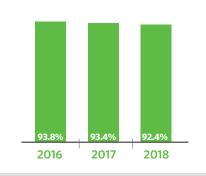
Parent Survey

LEVEL 3

NOT ENOUGH DATA







Freshmen On Track The percent of freshmen who earned five

or more credits without failing more than one semester core class



School Connectedness Students' reported sense of membership in the

school community on the 5Essentials survey



Suspension Practices

The percent of students who received one or more out-of-school suspensions





Graduation Rate

 81.8%
 85.4%
 80.6%
 84.8%
 81.3%

 Class of 2016
 Class of 2017
 Class of 2018

 4-year
 5-year

> College Enrollment of Graduates



Early College and Career Credential Attainment



One-Year Dropout Rate

4.8% 2017 **2018**