

## 2018 School Progress Report

## **ASPIRA Charter School - Early College High School**

3986 W Barry Ave Chicago, IL 60618 (773)252-0970 • http://aspirail.org/domain/96 • @ChiPubSchools

# Level 1+ Level 2+ Level 2 Level 3 Not Enough Data

#### **School Quality Rating**

This school received a Level 2+ rating based on the CPS School Quality Rating Policy (SQRP). More information about what this rating means and how it is calculated is available at cps.edu/sqrp.

#### **Accountability Status: Not Applicable**

This school does not receive an official accountability status because its performance measures are determined by its contract with the Chicago Board of Education.

#### **Student Growth**




Student Growth at this school was average, which means that students' actual 2018 PSAT and SAT composite scores were close to their expected PSAT and SAT composite scores.



#### **Student Attainment**



Student Attainment at this school was far below expectations, which means few students met college readiness benchmarks on their grade-appropriate PSAT or SAT assessment in Spring 2018.



### School Culture & Climate



This school is "Well-Organized for Improvement" which means that the school has a very strong culture and climate, suggesting the school is set up for success. Results are based on student and teacher responses to the My Voice, My School 5Essentials survey. For more information on this survey and additional measures of school culture and climate, visit https://www.5-essentials.org/cps/5e/2018/.



Teacher Participation Rate: 95%

Student Participation Rate: 93%

## **Creative Schools**



This school is Strong in the arts. It nearly meets the goals and priorities outlined in the CPS Arts Education Plan, including Staffing & Instruction, Partnerships, Community & Culture, and Budget & Planning. To learn more, visit http://www.cpsarts.org/creative-schools-categories/.

## **Supportive Schools**



This school has not submitted an action plan to support school climate and social & emotional learning (SEL).

## **Early College and Career Programs**

Early College and Career Programs allow students to earn college credit or career credentials while still in high school.











## **Healthy Schools**



Students learn better at healthy schools! This school is working towards achieving Healthy CPS. Schools must earn four badges to become Healthy CPS. Learn more by visiting www.cps.edu/healthycps.

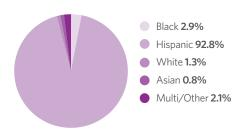
#### **School Stats**

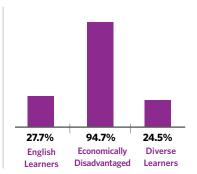
**School Type:** Charter - Traditional

**Grades Served: 9-12 Enrollment: 376** 

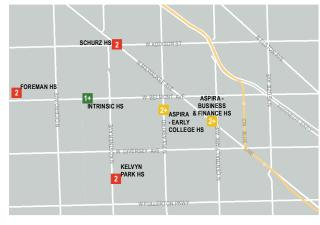
ADA Accessibility Level: Unknown

## **Demographics**





## **Neighborhood Map**



This map shows nearby schools and their SQRP ratings based on their performance in the 2017-18 school year. An interactive version of this map, the School Locator, is available at cps.edu/schools.

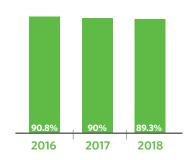
LEVEL 1 LEVEL 2+ LEVEL 2

LEVEL 1+

LEVEL 3

NOT ENOUGH DATA

#### **Attendance**



#### Freshmen On Track

The percent of freshmen who earned five or more credits without failing more than one semester core class

2017

2018

#### **School Connectedness**

Students' reported sense of membership in the school community on the 5Essentials survey



**NEUTRAL** 

2017

2018

#### **Suspension Practices**

The percent of students who received one or more out-of-school suspensions



2018

#### **Graduation Rate**



#### **College Enrollment of Graduates**

2017 2018

#### **Early College and Career Credential Attainment**

2017 2018

#### **One-Year Dropout Rate**

3.5%

5.8%

2017

2018

#### **Parent Survey**

STRONG

#### **Parent-Teacher Partnership**

**VERY STRONG** 

#### **Quality of Facilities**

STRONG

Response Rate: 36%

#### **Teachers**

N/A

Teachers that are National Board Certified

N/A

Teachers that are returning from last year

N/A

Teacher attendance



