

## 2018 School Progress Report

#### **Edison Park Elementary School**

6220 N Olcott Ave Chicago, IL 60631

(773)534-0960 • http://www.edisonparkelementary.org • @ChiPubSchools

# Level 1+ Level 1 Level 2+ Level 2 Level 3 Not Enough Data

#### **School Quality Rating**

This school received a Level 1 rating based on the CPS School Quality Rating Policy (SQRP). More information about what this rating means and how it is calculated is available at cps.edu/sqrp.

#### **Accountability Status: Good Standing**

This school is in Good Standing, based on this and last year's SQRP ratings. This means that the Local School Council (LSC) will oversee this school's funding allocations and Continuous Improvement Work Plan (CIWP). More information is available at cps.edu/LSC

#### **Student Growth**



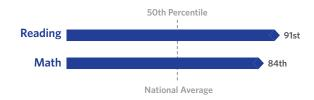
Student Growth at this school was below average, which means the change in NWEA test scores between Spring 2017 and Spring 2018 was less at this school than at other schools nationally with the same pretest score.



#### **Student Attainment**



Student Attainment at this school was far above average, which means NWEA test scores in Spring 2018 were much higher than the national average score



#### **School Culture & Climate**



This school is "Organized for Improvement" which means that the school has a strong culture and climate with only a few areas for improvement. Results are based on student and teacher responses to the My Voice, My School 5Essentials survey. For more information on this survey and additional measures of school culture and climate visit https://www.5-essentials.org/cps/5e/2018/.



Teacher Participation Rate:

89.4%

**Student Participation Rate:** 

92.1%

#### **Early Education Award**

This school does not have a preschool program.

## Creative Schools



This school is Developing in the arts. It occasionally meets the goals and priorities of the CPS Arts Education Plan including Staffing & Instruction, Partnerships, Community & Culture and Budget & Planning. To learn more, visit http://www.cpsarts.org/creative-schools-categories/.

#### **Healthy Schools**



Students learn better at healthy schools! This school achieved Healthy CPS and demonstrates a commitment to a healthy learning environment. Schools must earn four badges to become Healthy CPS. Learn more by visiting www.cps.edu/healthycps.

### **Supportive Schools**



This school has developed an action plan to support social and emotional learning (SEL). Leaders and staff have assessed their school climate, and they are beginning to adopt best practices to support SEL for all students.

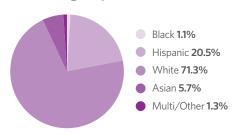
#### **School Stats**

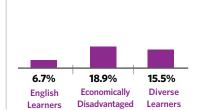
**School Type:** District - Traditional

**Grades Served: K-8 Enrollment: 541** 

ADA Accessibility Level: Usable

#### **Demographics**





#### **Neighborhood Map**



This map shows nearby schools and their SQRP ratings based on their performance in the 2017-18 school year. An interactive version of this map, the School Locator, is available at cps.edu/schools.

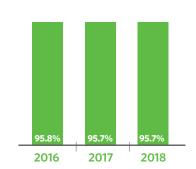
LEVEL 1

LEVEL 2+

LEVEL 2 LEVEL 3

NOT ENOUGH DATA

#### **Attendance**



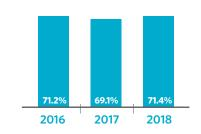
**School Connectedness** 

Students' reported sense of membership

in the school community on the 5Essentials survey

#### **Grades 3-8 On Track**

The percent of students in grades 3-8 who have an attendance rate of 95% or greater and earned a C or higher in reading and math



#### **English Learners**

The percent of students meeting annual growth targets



2017

2018



#### **Classroom Rigor**

Students' perception of rigor in the classroom



TRON

2017



STRONG

2018

2017 2018

#### **Suspension Practices**

The percent of students who received one or more out-of-school suspensions



2017

0.4%

2018

## **Parent Survey**

STRONG

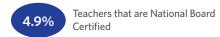
NEUTRAL

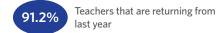
#### **Quality of Facilities**

WEAK

Response Rate: 41%

#### **Teachers**





95.6% Teacher attendance