

# 2018 School Progress Report

# **Orozco Fine Arts & Sciences Elementary School**

1940 W 18th St Chicago, IL 60608

(773)534-7215 • http://orozco.cps.edu/ • @ChiPubSchools



#### **School Quality Rating**

This school received a Level 1 rating based on the CPS School Quality Rating Policy (SQRP). More information about what this rating means and how it is calculated is available at cps.edu/sqrp.

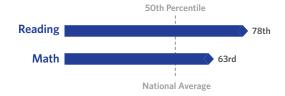
#### **Accountability Status: Good Standing**

This school is in Good Standing, based on this and last year's SQRP ratings. This means that the Local School Council (LSC) will oversee this school's funding allocations and Continuous Improvement Work Plan (CIWP). More information is available at cps.edu/LSC

#### **Student Growth**



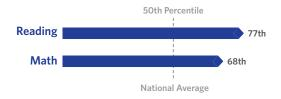
Student Growth at this school was above average, which means the change in NWEA test scores between Spring 2017 and Spring 2018 was greater at this school than at other schools nationally with the same pretest score.



#### **Student Attainment**



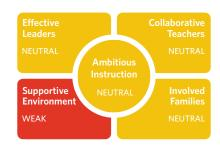
Student Attainment at this school was above average, which means NWEA test scores in Spring 2018 were higher than the national average score



#### **School Culture & Climate**



This school is "Partially Organized for Improvement" which means that the school's culture and climate has a few strengths, but also has several weaknesses. Results are based on student and teacher responses to the My Voice, My School 5Essentials survey. For more information on this survey and additional measures of school culture and climate visit https://www.5-essentials.org/cps/5e/2018/.



**Teacher Participation Rate:** 

63.3%

Student Participation Rate:

90.1%

# **Early Education Award**



This school's preschool program has earned a Gold Circle of Quality award from the statewide quality rating system, meeting and exceeding the highest quality of standards for early learning programs. For more information, visit excelerateillinois.com.

# Creative Schools



This school is Excelling in the arts. It meets the goals and priorities outlined in the CPS Arts Education Plan, including Staffing & Instruction, Partnerships, Community & Culture, and Budget & Planning. To learn more, visit http://www.cpsarts.org/creative-schools-categories/.

# **Healthy Schools**



Students learn better at healthy schools! This school is working towards achieving Healthy CPS. Schools must earn four badges to become Healthy CPS. Learn more by visiting www.cps.edu/healthycps.

# **Supportive Schools**



This school has strong commitment and robust systems to support social and emotional learning (SEL). Documents, observations, and interviews demonstrate that SEL is a core part of students' experience and the learning environment meets CPS School Climate Standards.

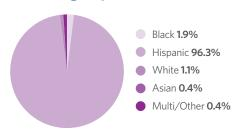
#### **School Stats**

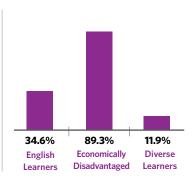
**School Type:** District - Traditional

**Enrollment:** 540 **Grades Served:** PK-8

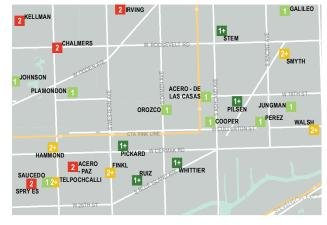
ADA Accessibility Level: Usable

# **Demographics**





### **Neighborhood Map**



This map shows nearby schools and their SQRP ratings based on their performance in the 2017-18 school year. An interactive version of this map, the School Locator, is available at cps.edu/schools.

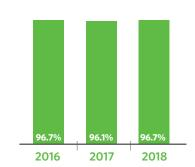
LEVEL 1+

LEVEL 2+

LEVEL 2

NOT ENOUGH DATA

#### **Attendance**



**School Connectedness** 

Students' reported sense of membership

in the school community on the 5Essentials survey

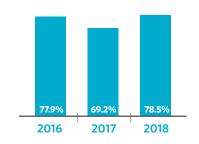
**Classroom Rigor** 

Students' perception of rigor in

the classroom

### Grades 3-8 On Track

The percent of students in grades 3-8 who have an attendance rate of 95% or greater and earned a C or higher in reading and math



# **English Learners**

The percent of students meeting annual growth targets



N/A

2017

2018

# NEUTRAL

2017

2017

2018

**WEAK** 

### **Suspension Practices**

The percent of students who received one or more out-of-school suspensions



2017

2.8%

WEAK

2018

# r more out-of-school suspensions

2018

#### **Parent Survey**

#### School Community

NEUTRAL

#### **Parent-Teacher Partnership**

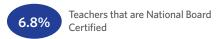
STRONG

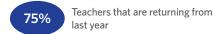
#### Quality of Facilities

NEUTRAL

Response Rate: 30%

#### **Teachers**





94.9% Teacher attendance