

2018 School Progress Report

Peter A Reinberg Elementary School

3425 N Major Ave Chicago, IL 60634 (773)534-3465 • http://www.reinberg.cps.edu • @ChiPubSchools

Level 1+ Level 1
Level 2+
Level 2
Level 3
Not Enough Data

School Quality Rating

This school received a Level 2+ rating based on the CPS School Quality Rating Policy (SQRP). More information about what this rating means and how it is calculated is available at cps.edu/sqrp.

Accountability Status: Good Standing

This school is in Good Standing, based on this and last year's SQRP ratings. This means that the Local School Council (LSC) will oversee this school's funding allocations and Continuous Improvement Work Plan (CIWP). More information is available at cps.edu/LSC

Student Growth



Student Growth at this school was below average, which means the change in NWEA test scores between Spring 2017 and Spring 2018 was less at this school than at other schools nationally with the same pretest score.

Student Attainment



Student Attainment at this school was average, which means NWEA test scores in Spring 2018 were about the same as the national average score





This school is "Partially Organized for Improvement" which means that the school's culture and climate has a few strengths, but also has several weaknesses. Results are based on student and teacher responses to the My Voice, My School 5Essentials survey. For more information on this survey and additional measures of school culture and climate visit https://www.5-essentials.org/cps/5e/2018/.



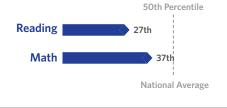


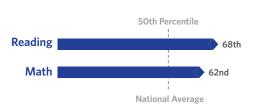
This school's preschool program has earned a Gold Circle of Quality award from the statewide quality rating system, meeting and exceeding the highest quality of standards for early learning programs. For more information, visit excelerateillinois.com.

Creative Schools



This school is Excelling in the arts. It meets the goals and priorities outlined in the CPS Arts Education Plan, including Staffing & Instruction, Partnerships, Community & Culture, and Budget & Planning. To learn more, visit http:// www.cpsarts.org/creative-schools-categories/.







Healthy Schools



Students learn better at healthy schools! This school is working towards achieving Healthy CPS. Schools must earn four badges to become Healthy CPS. Learn more by visiting www.cps.edu/healthycps.

Supportive Schools



This school has put in place systems and structures to support social and emotional learning (SEL). This may include SEL action plans, ongoing training for teachers and staff, partnerships with community organizations, time for SEL in the master schedule, and/or targeted and intensive SEL services.

2018 School Progress Report

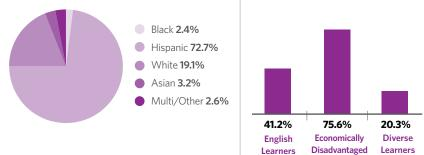
School Stats

School Type: District - Traditional

Enrollment: 802

ADA Accessibility Level: Inaccessible

Demographics

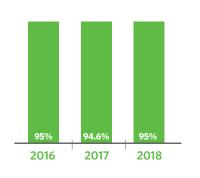


Grades Served: PK-8

Neighborhood Map



Attendance



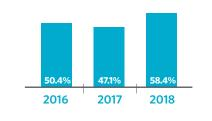
School ConnectednessStudents' reported sense of membership
in the school community on the
Stesentials surveyNEUTRAL
DEUTRAL
2017DEUTRAL
2017DEUTRAL
2017DEUTRAL
2018DEUTRAL
2017DEUTRAL
2017DEUTRAL
2018DEUTRAL
2017DEUTRAL
2018DEUTRAL
2018DEUTRAL
2018DEUTRAL
2018DEUTRAL
2018DEUTRAL
2018DEUTRAL
2018DEUTRAL
2018DEUTRAL
2018

2018

2017

Grades 3-8 On Track The percent of students in grades 3-8 who have an

attendance rate of 95% or greater and earned a C or higher in reading and math



English Learners The percent of students meeting annual growth targets N/A 2017 N/A 2018

Suspension Practices The percent of students who received one or more out-of-school suspensions



Parent Survey

NOT ENOUGH DATA

